

## CONTENTS

### Message from the Commissioner

### Highlights

Aam	inistration and finance	12
	Security filled positions v. authorized positions	13
	Cost per day by program	14
	Total costs of state-operated facilities	15
	Mississippi Prison Agricultural Enterprises	16
Insti	tutions	18
	Mississippi State Penitentiary	20
	Central Mississippi Correctional Facility	21
	South Mississippi Correctional Institution	22
	Marshall County Correctional Facility	23
	Walnut Grove Correctional Facility	24
	Delta Correctional Facility	25
	Mississippi Correctional Institutue for Women	26
	Administrative Remedy Program	27
	Private Facilities	30
	Regional Facilities	31
Com	munity Corrections	33
	Summary	35
	Snapshot of active supervised population	38
	Investigations	39
	Urinalysis Screenings	40
	Collections	41
	Community Work Center population	42
	Community Work Center inmate labor	43

# CONTENTS


	Interstate Compact	44
	ISP Admissions - county of conviction	45
Prog	rams	46
	Treatment and Programs	47
	Alcohol and Drug Treatment	49
	Programs by facility	50
Work	xforce Development	60
Statis	stics	62
	Population general characteristics	63
	Security classification	68
	Medical class	70
	Admissions	71
	Admissions general characteristics	72
	Entry type	74
	Drug offenders	76
	Sex offenders	79
	Offenders age 50 and over	84
	Youthful offenders	88
	Releases	91
	Releases general characteristics	92
	Exit type	93
	Drug offenders	96
	Sex offenders	99
	Offenders age 50 and over	104
	Youthful offenders	108


# Commissioner Burl Cain

Burl Cain is a renowned correctional professional known for his transformative and innovative work in the Louisiana prison system during a storied career spanning more than 40 years. Gov. Tate Reeves appointed him as Commissioner for the Mississippi Department of Corrections effective May 21, 2020.

Cain retired from the Louisiana Department of Corrections (LDOC) after leading an evolution of change at the Louisiana State Penitentiary (LSP), once known as the "Bloodiest Prison in America." Under his 21 years of leadership, LSP, the state's only maximum security prison, became one of the safest, most secure, and progressive maximum security prisons in the nation.

The prison houses more than 6,300 inmates with more than 4,000 serving life sentences for violent crimes. Two award-winning films about the prison were produced during Cain's administration. The stories are "The Farm: Angola, USA" (1998) and "The Wildest Show in the





South: The Angola Prison Rodeo," (1999), which was nominated for an Academy Award for Best Documentary Short.

In addition to film, Cain's work at Angola also has been the subject of numerous articles and books. The book The Angola Prison Seminary contains evidence-based research from Baylor University substantiating the reduction in violence and other positive effects of the faith-based ministry. Another book is Cain's Redemption: A Story of Hope and Transforma-

Cain serves as CEO and Founder of Global Prison Seminaries Foundation, a nonprofit organization that promotes positive changing of prison culture through theological education programs in prisons throughout the United States and internationally. Prison Seminary Model programs now exist in 17 states, including Mississippi.

Cain earned a Bachelor of Science degree in vocational agriculture from Louisiana State University and a Master of Science in criminal justice from Grambling State University. Cain is a Certified Corrections Executive through the American Correctional Association and is an Emotional Intelligence Certified Practitioner.



### **STATE OF MISSISSIPPI**

DEPARTMENT OF CORRECTIONS

BURL CAIN

COMMISSIONER

Dear Fellow Mississippians:

I present to you the annual report of the Mississippi Department of Corrections for Fiscal Year 2023. This report is a snapshot of the department's activities from **July 1, 2022, to June 30, 2023**. The Mississippi Legislature authorized an appropriation of \$362,878,248 from the general fund and \$28,751,205 from special funds.

We have come a long way since the start of our administration and in this year, we have continued to work toward our initial goals while setting new ones and achieving them too. There is much more that needs to be done and more that can be done as long as we all work together.

We have so many things going on in the MDOC and a big part of our focus is getting inmates educated and skills learned so when those eligible for release get out, they have a better chance of getting a job and not coming back. A good example of that is our commercial driver's license training program which received a tremendous gift in the form of a tractor trailer rig through a donation from local law enforcement and a private trucking company. We also have a new work release program and inmates are completing education programs for careers in health care. Our vocational village re-entry programs are also preparing inmates for jobs after their release.

We are continuing to focus on moral rehabilitation through our partnership with the New Orleans Baptist Theological Seminary. Inmates are earning degrees and we're training them as field ministers to help other inmates in their zones. Our female inmates are now part of the program having graduated the seminary to become ministers to other inmates. We also completed a chapel for them at the new women's prison within our central facility in Rankin County. Moral rehab is the only true rehabilitation and we are making progress in turning inmates' lives around to be better citizens.

We still have many challenges in recruiting corrections officers and other needed personnel. We also need probation and parole agents. We are working hard to get the word out to the public about the benefits and career opportunities available for people who join our team. It has been slow, but we are making progress.

We are continually moving as fast as we can to look for ways where we can improve what we are doing in every part of the department. We want the Mississippi Department of Corrections to be a viable, productive, economically sound, and efficient agency to support the best prison system possible for the people of Mississippi.

Sincerely,

Burl Cain

Commissioner

# Highlights

### July 1, 2022 – Truck trailer donated for re-entry

The Rankin County Sheriff's Department teamed up with KLLM trucking company to provide a tractor trailer rig for the MDOC to use for its commercial driver's license training program for inmates. The Rankin Sheriff's Criminal Interdiction Team, with the assistance of Rankin County District Attorney Bubba Bramlett, seized the 2008 International Pro-Star rig and KLLM provided a 48-foot trailer, a total package worth about \$90,000, which the MDOC will use to help train inmates for careers in truck driving after their release.



### July 6, 2022 - MDOC ramps up recruiting with salary increases for officers

Correctional officers and case managers at MDOC are seeing a 10 percent increase in their salaries as of July 1. "One of MDOC's top priorities is offering quality candidates real opportunities to move up fast in both careers and pay scales," Commissioner Burl Cain said. "This substantial salary increase will help us attract people who will really invest back into our vision and goal for what MDOC will become. This is the first step of many in ramping up our recruiting efforts."

The base salary for a corporal officer now starts at just over \$36,000; for a sergeant it is over \$40,000; for a captain it's over \$42,000; and for a major it starts over \$47,000. In addition, benefits packages can range from about \$17,000 to over \$20,000 each year. MDOC has put a heavy focus on recruiting and training as the department continues to make improvements. The

new salary increase comes on the heels of other increases at MDOC since January 1, 2022.

### November 8, 2022 - MDOC announces new work release program

MDOC, legislative, and local leaders were among those attending a press conference announcing the opening of the Transitional Work Center, which is located in a refurbished facility in Pearl, with ownership transferred to the state from the Rankin County Sheriff's Department. The center will be home to a new program state lawmakers authorized in the 2022 session. Work Release participants will work in the free world and wear free world clothes to their job locations. They will be paid a prevailing wage. Overall, between 75 to 100 qualified inmates are expected on a case-by-case basis, primarily depending on their parole eligibility dates.



TRAINING AC

### November 2022 - Delta Correctional Facility came online as a state prison facility.

The Delta Correctional Facility had previously been closed for a number of years until the MDOC took ownership. Under MDOC's initial control, the facility was supervised by the Community Corrections division and served as a Technical Violation Center, a Community Work Center, and a Restitution Center. In fall 2022, the facility was transferred to the Institutions division and is now designated as a major state facility.

### December 14, 2022 - MDOC carries out execution of Thomas Edwin Loden Jr.

Thomas Edwin Loden Jr. was executed by lethal injection at the Mississippi State Penitentiary. Execution procedures began at 6 p.m. and Loden was pronounced dead at 6:12 p.m. The MDOC carried out the order of the Mississippi Supreme Court after all appeals had been exhausted. Loden was sentenced to death in Itawamba County in 2001 for capital murder of a 16-year old girl. He was also sentenced to 30 years for rape and to 30 years for sexual battery.



### February 1, 2023 - MSP earns first full accreditation in nine years

For the first time in nearly a decade, the Mississippi State Penitentiary regained full national accreditation after rigorous testing by the American Correctional Association. Founded in 1870, ACA is the country's foremost monitor of prison conditions and operations with emphasis on inmate living conditions, officer training, and safety inside prisons.

### March 2023 - Mississippi Correctional Institute for Women came online as a state prison facility

The facility was formerly known as the 720 building complex on the grounds of the Central Mississippi Correctional Facility in Pearl, which housed male inmates until March 2023 when the facility was given its new designation. Female inmates replaced the male inmates who were moved to other areas of CMCF. A new chapel to serve the religious needs of the female prison population was completed and dedicated on June 15, 2023.

### March 31, 2023 - Inmate graduates are step closer to health care careers

When COVID decimated the ranks of front-line medical workers, nursing schools ramped up programs to replenish their ranks. Commissioner Burl Cain seized the opportunity to match the needs of hospitals with the

needs of soon-to-be-paroled inmates to get high-

paying jobs on the outside.

During a ceremony in Flowood, 26 female inmates received their "White Coats" and certificates upon completing the first such re-entry program at the MDOC Community Work Center. They finished coursework in a program offered by the Mississippi School of Health Services and Careers. Three additional participants received their certificates just prior to their releases.



### May 4, 2023 - MDOC launches new user-friendly website

Commissioner Burl Cain announces a complete revamp of MDOC's website that will allow more user friendly options for all visitors to the official MDOC website. "Our desire is to get information to inmates, their families, friends, victims, and to everyone involved in a quicker fashion," said Commissioner Cain. "We have limited

resources and personnel to handle the hundreds of inquiries we get continually. This new website will connect those who need help

straight to the information they need."

The new site at www.mdoc.ms.gov has streamlined tabs for accessing information and for allowing interaction for speedier service. The new site is designed with separate areas specifically for inquiries from inmate families and friends as well as for inmates about their sentences, requirements, possible release dates and parole eligibility.

The new inmate handbook is also included. Other areas contain information for victims and victims' families as well as for questions from the general public and the press.



mdoc.ms.gov

### May 9, 2023 - Vocational village features re-entry programs.

News media outlets and other visitors were treated to a look inside MDOC's "Vocational Village" which includes a complex of new programs aimed at getting parolees ready for good-paying jobs. Visitors saw first-hand inmates participating in the classes now held at Central Mississippi Correctional Facility, an example of programs offered across the state prison system.

Vocational Village is our new complex of instructional programs banded together at a centralized area at CMCF," explained Commissioner Burl Cain. "This streamlines the process for inmates, especially those who are

eligible for parole, as well as for instructors teaching multiple classes across the vocational spectrum."

Vocational Village groups together many different vocations with study guides and equipment for handson instruction. Through MDOC-formed alliances, vocational instruction has been sanctioned and certified by national organizations. Vocations taught at CMCF include auto repair, construction trades, metal working, welding, duct-working, horticulture and landscape design, small engine repair, fiber optics, computer and coding classes, culinary arts, and others.

### May 17, 2023 - First women inmates graduate seminary in MDOC prison.

The MDOC made history when a group of female inmates received seminary degrees toward becoming effective ministers at the Mississippi Correctional Institute for

Women in Rankin County.

A class of 12 women became the first female class to earn associate degrees during a commencement in a newly built non-denominational chapel at the women's complex. The seminary program is an extension of the Leavell College of New Orleans Baptist Theological Seminary.

Commissioner Burl Cain said the seminary program already in place at Mississippi State Penitentiary at Parchman was a major factor in his taking the leadership role for the agency. He praised the efforts to establish and continued operation of the program, first for incarcerated men and now for women, and the inmates' participation.

Graduates are not ordained, but they work alongside the chaplain department in all areas of ministry.



### June 15, 2023 - MDOC dedicates new chapel at women's prison.

A place for spiritual transformation in one of Mississippi's state prisons was dedicated with the help of Ruth Graham, daughter of famed evangelist Billy Graham and a minister in her own right.

Graham, who has taught MDOC webinar classes for inmates as part of their rehabilitation, joined Gov. Tate Reeves and Commissioner Burl Cain to cut the ribbon officially putting the 6,600 square foot nondenominational chapel into service. The chapel sits in one corner of the Mississippi Correctional Institute for Women which is on the grounds of the Central Mississippi Correctional Facility in Rankin County. It includes a vast main sanctuary for services with a stage and pulpit, sound system, classroom, library, and other amenities. A church bell tower adorns the entrance to the building which is topped with a steeple visible from the highway in front of the facility grounds.

The chapel, which was constructed entirely without taxpayer dollars, is the result of a partnership between the Mississippi Department of Corrections and the Mississippi Prison Chapel Foundation, Inc. among other donors.

"As you build these churches, and they become

groups, then the gangs have to go away because the peo-




ple belong to the church. Be moral, and then we have less recidivism because they're not coming back to prison," Commissioner Cain said. "If we change people morally, then we really do rehabilitate them. We want morality. That's what we're getting here. That's what the church symbolizes."

### 2023 Legislation

### The following bills relevant to the MDOC became laws following the 2023 Session:

- **HB 799** Inmate Welfare Fund. Authorize funds to assist parole eligible inmates diagnosed with mental illness to receive treatment. Also increases per diem to regional correctional facilities to house state inmates.
- **SB 3011** Appropriations. Provides for the general appropriations for operating the MDOC.
- **HB 1644** Additional appropriations. Provides additional financial support for special funds.
- **SB 2082** Incarceration related to child support. Prohibits a court from considering incarceration as intentional or voluntary unemployment or underemployment when establishing or modifying child support.
- SB 2495 Increase rate to house inmates in county jails.
- SN 45 Nomination of Julia Norman to State Parole Board.

To view legislation, visit the Mississippi Legislature's website <a href="https://www.legislature.ms.gov/legislation/measure-search/">https://www.legislature.ms.gov/legislation/measure-search/</a>



### **Victims Services**

The Division of Victim Services (DVS) - The DVS overall has registered **290,807** victims from Nov. 1, 2000 - the program's beginning date - until June 30, 2023.

### Statewide Automated Victim Information and Notification (SAVIN):

- New VINE registrations (county/state) = 160,868
- Total VINE searches (county/state) = EVINE 17,525,734
- Total VINE notifications released (county/state) = EVINE 463,396

The DVS, in collaboration with the SAVIN Director and the Attorney General Victim Advocates, program materials outlining the victim-based services provided by MDOC, had been delivered to select District Attorney Offices, law enforcement agencies, victim-based service providers, and college/university campuses. In addition, materials were also distributed elsewhere via shipment. The DVS also utilized partnerships with District Attorney Offices Victim Assistance Coordinators throughout the state to ensure awareness that unregistered victims will be provided information or be referred directly to DVS/SAVIN.







# MISSION STATEMENT

To enhance public safety by providing safe and secure facilities, effective supervision, and rehabilitative services that transform lives.

### VISION STATEMENT

The vision of the Mississippi Department of Corrections is to be a professional organization that is honorable, innovative, and fiscally responsible.

### **CORE VALUES**

**INTEGRITY** — MDOC Employees serve as positive role models and conduct themselves professionally through fair, honest, and ethical behavior.

**ACOUNTABILITY** — MDOC employees accept responsibility at all levels for decisions, actions, and consequences.

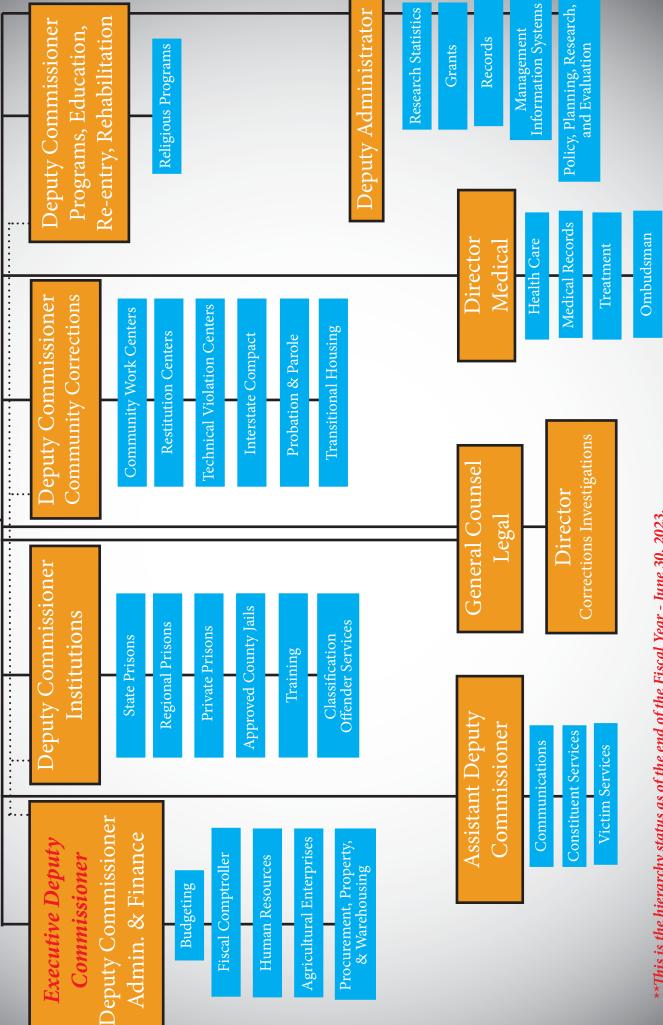
**FAIRNESS** — MDOC employees perform their duties in a just manner free of discrimination and favoritism.

**COMPETENCE** — MDOC employees possess the skill, knowledge, qualification, and capacity to perform their duties effectively.

**CONSISTENCY** — MDOC employees promote and demonstrate uncompromising moral conduct, behavior, and actions in all of our decisions.

Commissioner, the Executive Deputy Commissioner 'In the absence of the assumes command.

# Commissioner



<sup>\*\*</sup>This is the hierarchy status as of the end of the Fiscal Year - June 30, 2023.

# Administration and Finance

# Executive Deputy Commissioner Deputy Commissioner



Karei McDonald, Jr.



Karei McDonald, Jr. has a long and distinguished career in state government, with 30 years of experience working for three state agencies. He serves as Deputy Commissioner of Administration and Finance for the Mississippi Department of Corrections, a position he has held since February 2020.

In early 2021, the title of Executive Deputy Commissioner was added to McDonald's duties, a capacity in which he serves as the chief executive of the agency when the Commissioner is absent.

McDonald came to the MDOC from the Office of the State Auditor, where he had worked since August 2004. Positions he held included director of performance audit, deputy director of investigations, senior special agent for investigations, and special agent for investigations.

McDonald has extensive experience in criminal and civil cases, audit reviews, personnel management, and other areas combining law enforcement with accounting and fiscal accountability.

McDonald, a Jackson native, earned a Bachelor of Science degree in business administration from Mississippi College. He is also a graduate of the Mississippi Law Enforcement Officers Training Academy, the Federal Bureau of Investigation National Academy, and the Mississippi Association of Chiefs of Police/F.B.I. Command College.

Additionally, McDonald is a certified law enforcement officer, certified fraud specialist, certified fraud examiner, and certified Office of Inspector General investigator.

McDonald has earned the respect of the law enforcement community through his service. He is a former president of the Greater Jackson Law Enforcement Officers Association and was honored as a Top Cop recipient for the Central Mississippi Crime Stoppers in 2010.

### Security pins: Authorized vs. Filled As of June 30, 2023

### \*Security positions

Facility	Authorized	Filled
MSP	430	275
CMCF	358	320
SMCI	371	205
MCCF	123	78
WGCF	90	91
YOU	27	20

### Inmate to officer ratio

Facility	Inmate Population	Filled Security PINS	Ratio
MSP	2,368	275	8.6
CMCF	3,602	320	11.3
SMCI	2,487	205	12.1
MCCF	846	78	10.8
WGCF	247	91	2.7
YOU	28	20	1.4

<sup>\*</sup>Correctional security staff is defined as a major, captain, lieutenant, sergeant, correctional officer I-IV, and correctional officer trainee. This also includes chiefs of security, wardens, and deputy wardens.

### **Security positions**

<b>Community Corrections</b>	Authorized	Filled
*Correctional Officers	154	86

<sup>\*</sup>Correctional security staff is defined as a major, captain, lieutenant, sergeant, correctional officer I-IV, and correctional officer trainee. This also includes chiefs of security, wardens, and deputy wardens.

<sup>\*</sup>MSP - Mississippi State Penitentiary

<sup>\*</sup>CMCF - Central Mississippi Correctional Facility

<sup>\*</sup>SMCI - South Mississippi Correctional Institution

<sup>\*</sup>MCCF - Marshall County Correctional Facility

<sup>\*</sup>WGCF - Walnut Grove Correctional Facility

<sup>\*</sup>YOU - Youthful Offender Unit (located at CMCF)

<sup>\*</sup>Personnel is defined as agents I-III, trainees, and supervisors.

<sup>\*\*</sup>This also includes Community Corrections associate directors and directors.

### 2023 ► MDOC Annual Report

### **Cost Per Day by Program**

							County	Supervised
	MSP	CMCF	SMCI	Walnut	Marshall	CWCs	Jails	Offenders
FY 2023 Inmate/Offender Days	862,830	1,317,322	906,781	88,778	310,154	187,810	726,135	8,916,108
Average Days	2,364	3,609	2,484	243	850	515	1,989	24,428
Total Cost	\$62,140,242	\$69,018,113	\$47,866,055	\$7,752,800	\$7,626,395	\$11,525,174	\$12,890,200	\$25,014,950
Total Cost (Less Debt Service)								
FY 2023 Cost Per Day	\$72.02	\$52.39	\$52.79	\$87.33	\$24.59	\$61.37	\$17.75	\$2.81
FY 2023 Cost Per Day (No Debt Service)								
Cost Per MAGIC	\$38,369,663	\$33,884,025	\$24,176,224	\$7,179,373	\$6,925,168	\$6,068,697	\$12,740,200	\$24,114,950
Allocated Medical	\$14,774,414	\$22,556,773	\$15,526,996	\$0	\$0	\$3,215,909	\$0	\$0
Allocated Administrative Salaries	\$1,695,129	\$2,588,030	\$1,781,475	\$0	\$0	\$368,974	\$150,000	\$400,000
Actual Utilities	\$2,370,545	\$2,461,400	\$1,199,527	\$573,427	\$701,227	\$798,346	\$0	\$0
Allocated Administrative - Other	\$3,620,577	\$5,527,700	\$3,805,003	\$0	\$0	\$788,082	\$0	\$0
Allocated Clothing	\$421,790	\$643,966	\$443,275	\$0	\$0	\$91,810	\$0	\$0
Allocated Fuel	\$221,890	\$338,770	\$233,193	\$0	\$0	\$48,298	\$0	\$500,000
Allocated Farm	\$564,775	\$862,268	\$593,544	\$0	\$0	\$122,933	\$0	\$0
Allocated Parole Board	\$101,640	\$155,179	\$106,818	\$0	\$0	\$22,124	\$0	\$0
TOTAL FY 2022 Expenditures	\$62,140,424	\$69,018,113	\$47,866,055	\$7,752,800	\$7,626,395	\$11,525,174	\$12,890,200	\$25,014,950

	House			COVID-19	
	Arrest	Privates	Regionals	Expenditures	Totals
FY 2023 Inmate/Offender Days	575,301	817,746	1,640,142		
Average Days	1,576	2,240	4,494		17,695
Total Cost	\$5,861,063	\$75,385,725	\$76,749,729	\$448,522	\$402,279,149
Total Cost (Less Debt Service)		\$22,311,325			
FY 2023 Cost Per Day	\$10.19	\$92.19	\$46.79		\$402,279,149
FY 2023 Cost Per Day (No Debt Service)		\$64.90			
Cost per MAGIC	\$5,611,063	\$59,680,408	\$45,249,789	\$448,522	\$264,448,082
Allocated Medical	\$0	\$14,002,432	\$28,084,486	\$0	\$98,161,010
Allocated Administrative Salaries	\$150,000	\$1,606,566	\$3,222,247	\$0	\$11,962,412
Actual Utilities	\$0	\$0	\$0	\$0	\$8,104,472
Allocated Administrative - Other	\$0	\$0	\$0	\$0	\$13,741,362
Allocated Clothing	\$0	\$0	\$0	\$0	\$1,600,841
Allocated Fuel	\$100,000	\$0	\$0	\$0	\$1,442,152
Allocated Farm	\$0	\$0	\$0	\$0	\$2,143,520
Allocated Parole Board	\$0	\$96,330	\$193,207	\$0	\$675,298
TOTAL FY 2022 Expenditures	\$5,861,063	\$75,385,725	\$76,749,729	\$448,522	\$402,279,149

### Administration and Finance

### **Total Costs of All Facilities**

	2023	2022	Difference
State Institution Total Cost	\$190,549,765	\$142,869,617	\$47,680,148
State Institution Total Days	3,274,743	2,920,983	353,760
State Institution Average Cost Per Day	\$58.19	\$48.91	\$9.28
Average # of Inmates Housed in State	8,947	8,003	944
Operated Facilities			

Allocated Costs	Allocated Costs Unit Cost		
	Total	Inmate Days	Per Day Cost
Medical	\$98,161,010	5,732,631	\$17.1232
Administrative - Salaries (less to probation/ISP/local)	\$11,262,412	5,732,631	\$1.9646
Administrative - Other	\$13,741,362	3,274,743	\$4.1962
Farm	\$2,143,520	3,274,743	\$0.6546
Parole Board	\$675,298	5,732,631	\$0.1178
Clothing	\$1,600,841	3,274,743	\$0.4888
Fuel (less to probation/parole/ISP)	\$842,152	3,274,743	\$0.2572

### Mississippi Prison Agricultural Enterprises

Agricultural Enterprises, a program under the Division of Administration and Finance, is responsible for farming operations at the Mississippi State Penitentiary (MSP) in Parchman and South Mississippi Correctional Institution (SMCI) in Leakesville. Most of the farming occurs at Parchman. Minimum custody residents can participate each year in planting, harvesting, and processing crops, including vegetables and fruits. The crops are shipped to MDOC facilities to feed the incarcerated adults to help reduce food cost.

The Mississippi Prison Agriculture Enterprise (MPAE) program leased 9,096.01 acres in Sunflower County and 141.16 acres in Quitman County for a total revenue of \$1,094,155.96 in fiscal year 2023. The amount brought the average rent per acre to \$156.80 for irrigated and \$98.71 for non-irrigated. MPAE farmed about 4,369 acres in Sunflower County, growing soybeans, vegetables and pecans.

Soybean production was about 161,402.61 total bushels with a revenue of \$2,110,916.30. The vegetable operation produced 343,743.8 pounds of vegetables on approximately 75 acres garden and 10,700 pounds of pecans on approximately 46 acres orchard. The blueberry operation at SMCI produced 2,564 pounds.

The value of the donated foods was about \$925,852.78. The prices are based on the Atlanta Produce Market.

HOURS WORKED	
67,000	

TOTAL ACRES LEASED	
9,096	

CROPS - ACRES PLANTED		
Vegetables	75	
Vegetables Soybeans Corn	3,460	
Corn	0	
Oats	100	
TOTAL ACRES PLANTED	3,635	

Blueberries harvested at SMCI				
Date	Fiscal Year			
	# of Pounds	Cash Value		
30-Jun-23	2,564	13,389.78		

VEGETABLES NON-CASH SALES					
	Fiscal Year	Calendar Year			
Year	# of Pounds	# of Pounds			
	(millions)	(millions)			
2007	3.749	3.58			
2008	3.401	3.173			
2009	2.993	2.470			
2010	3.176	3.923			
2011	3.093	2.730			
2012	2.873	2.327			
2013	1.748	1.034			
2014	1.008	1.178			
2015	1.155	N/A			
2016	1.069	1.355			
2017	0.75	1.238			
2018	1.034	0.500			
2019	0.250	0.150			
2020	0.03486	0.15465			
2021	0.07892	0.07794			
2022	0.289780	0.289780			
2023	0.354485	0.354485			

VEGETABLES NON-CASH SALES				
Year	Fiscal Year	Calendar Year		
real	Cash Value	Cash Value		
2007	\$1,909,522	\$1,975,382		
2008	\$1,934,703	\$1,956,611		
2009	\$2,027,427	\$1,119,451		
2010	\$1,854,411	\$2,162,627		
2011	\$1,818,332	\$1,723,222		
2012	\$1,836,344	\$1,567,926		
2013	\$1,079,853	\$776,805		
2014	\$611,068	\$766,548		
2015	\$789,118	\$475,425		
2016	\$475,070	\$503,293		
2017	\$237,240	\$214,315		
2018	\$118,241	\$146,047		
2019	\$133,509	\$133,509		
2020	\$33,255.12	\$33,255.12		
2021	\$58,427	\$48,053.32		
2022	\$108,654	\$108,654		
2023	\$912,463	\$912,463		

# Institutions

# Deputy Commissioner



Jeworski Mallett



Jeworski Mallett is Deputy Commissioner of Institutions for the Mississippi Department of Corrections where he has served since February 2020. Before this appointment, he served as director of Records since 2013.

Mallett received the "2020 Excellence in State Government" award.

"Because of your leadership, because you are a team player and the fact that you have stepped up in these challenging times, I want you to know from me personally that it's made a difference. The place we find ourselves today at the Department of Corrections is literally night and day from the place we found it when we came in 11 months ago. And, Jay, you had outstanding competition," Gov. Tate Reeves said.

Mallett has nearly 20 years of work experience in the correctional system, beginning his career as a correctional officer at the Mississippi State Penitentiary, the oldest prison in the state. While at MSP, he was assigned to maximum security Unit 32, which housed death row, maximum security, protective custody, and inmates in segregation. Since then, he has held various positions to include investigator, classification hearing officer, operations management analyst, principal, deputy warden of Support Operations, division director of Institutional Operations, and interim training director, while moving up the ranks within the MDOC.

Mallett has worked with various criminal justice agencies across the country on projects surrounding administrative and protective custody offender populations. He played a key role in assisting the MDOC in revising its Use of Force, Administrative Segregation, Offender Disciplinary, Protective Custody, and Classification Policies and Standard Operating Procedures. Also, he has presented on administrative segregation in Mississippi at the American Correctional Association (ACA) conference.

Mallett completed his undergraduate studies in Business Administration at Alcorn State University and holds an MBA from Delta State University in Management/Administration. He also is a certified public manager. Mallett is a member of Alpha Phi Alpha Fraternity Inc., the ACA, and the Mississippi Association of Professionals in Corrections (MAPC).

He is also a 2016 MDOC Distinguished Employee of the Year and has received numerous Extra Effort Awards. In June 2020, Mallet was honored with a commendation and awarded a Commissioner's Coin from Commissioner Burl Cain. Mallett was congratulated for his work in leading the institutions division through its COVID-19 response.

**Facility Locations** 

### Mississippi State Penitentiary

Parchman, Sunflower County

Central Mississippi **Correctional Facility** MS Correctional Institute for Women

Pearl, Rankin County

South Mississippi **Correctional Institution** 

Leakesville, Greene County

**Marshall County Correctional Facility** 

Holly Springs, Marshall County

**Walnut Grove Correctional Facility** 

Walnut Grove, Leake County

**Delta Correctional Facility** 

Greenwood, Leflore County

### **Private Prisons**

East Mississippi Correctional Facility

Meridian, Lauderdale County

Wilkinson County Correctional Center

Woodville, Wilkinson County

County/Regional Facilities

Alcorn Ćo. Regional Corr. Facility Corinth

Bolivar Co. Regional Corr. Facility

Carroll/Montgomery Co. Regional Corr. Facility Vaiden

Chickasaw Co. Regional Corr. Facility Houston

George/Greene Co. Regional Corr. Facility Lucedale

Holmes/Humphreys Co. Regional Corr. Facility Lexington

Issaquena Co. Regional Corr. Facility

Mayersville

Jefferson/Franklin Co. Regional Corr. Facility

Kemper/Neshoba Co. Regional Corr. Facility DeKalb

Leake Co. Regional Corr. Facility Carthage

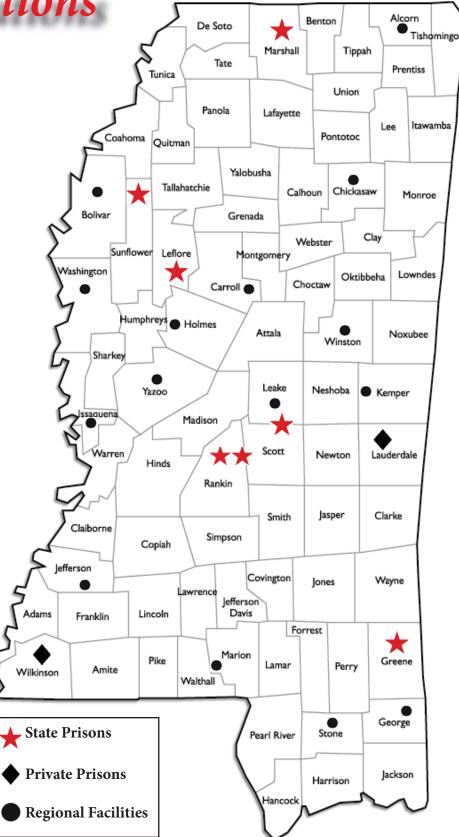
Marion/Walthall Co. Regional Corr. Facility Columbia

Stone Co. Regional Corr. Facility Wiggins

Washington Co. Regional Corr. Facility Greenville

Winston/Choctaw Co. Regional Corr. Facility Louisville

Yazoo Co. Regional Corr. Facility Yazoo City



### 2023 ▶ MDOC Annual Report





Superintendent

Marc McClure

### Mississippi State Penitentiary

Physical address: MS Highway 49 West Mail address: P.O. Box 1057 Parchman, MS 38738 662-745-6611

The Mississippi State Penitentiary (MSP) is the state's oldest institution, opening in 1901. It is located on approximately 18,000 acres at Parchman in Sunflower County. It has 3,560 beds, 58 support buildings and seven different housing units, ranging in size from 56 beds at Unit 42 (hospital) to 1,568 beds at Unit 29.

MSP is authorized for 701 full-time permanent positions and nine are time-limited.

MSP houses all male inmates who are classified as protective custody, administrative segregation, administrative long-term segregation, and death row. The custody levels are minimum, medium, and close.

MSP inmates provide more than 100,000 hours of free labor each year to adjacent municipalities and counties, as well as assisting other state agencies.

The majority of the farming activity involving Mississippi Prison Agricultural Enterprises (MPAE) happens at MSP. MPAE supplies food to Parchman and the other state prisons, community work centers and restitution centers.

MAGCOR (previously known as Mississippi Prison Industries Corp. (MPIC)) operates a work program for its textile and metal fabrication.

Also, unlike the other state prisons, MSP has its own hospital. Health care is contracted through VitalCore Health Strategies, which provides medical services 24 hours a day. VitalCore's staff and MSP Hospital is full service licensed.

Another unique feature of Parchman is that it is the facility where state executions are carried out. All executions are carried out at Unit 17 by lethal injection.

Parchman cemetery is also located on prison grounds. Inmates whose families cannot afford to bury them or those who do not have family members to claim their remains are buried on two acres. Records show that the first burial was in 1930.

Programs offered at MSP include: therapeutic recreation, religious programs, independent study and tutorial programs, pre-release, faith based program, alcohol and drug program, ABE/GED programs, Administrative Remedy Program (ARP), PACT, agri-business, auto body and fender, auto mechanics, carpentry, diesel mechanics, communications systems installer, heating, air conditioning and refrigeration, industrial electricity, marine maintenance, welding, and culinary arts.

\*More program information is available on page 50 in this report.





Superintendent **John Hunt** 

### Central Mississippi Correctional Facility

Physical address: 3794 Highway 468 Mail address: P.O. Box 88550 Pearl, MS 39208 601-932-2880 ext. 6200

The Central Mississippi Correctional Facility (CMCF) was established in 1986 and built on 171 acres in Pearl in Rankin County. The facility was expanded in 1996 and now includes 18 housing units and 10 support buildings to accommodate its current capacity of 4,102 Offenders. CMCF is the first stop for individuals sentenced to the Mississippi Department of Corrections (MDOC). It provides initial orientation and classification.

CMCF is authorized to have 635 full-time permanent positions and five time-limited.

Of the state prisons, CMCF is the only facility to house female inmates and youthful offenders. Its population consists of both male and female inmates of all custody levels (minimum, medium, and close) to include female inmates sentenced to death.

Youthful offenders are housed in a separate facility. The Youthful Offender Unit (YOU) opened on Dec. 12, 2012, as a separate, independent facility to serve individuals under the age of 18. It offers a wide range of programs to include Academic Classes, Vocational Programs, Mental Health Counseling, Psychological and Psychiatric Services in a group and individual basis, Alcohol and Drug Treatment, Social Services, Religious and Recreational Services.

MAGCOR (Formerly known as MPIC) operates a commercial print shop, a Johnson & Johnson Clean Room, which provides cleaning and sterilization of suture spools for its suture manufacturing operations; and a metal fabrication shop.

\*Derrick Chambers served as superintendent for part of the fiscal year before John Hunt became superintendent.

### Programs/services offered at CMCF include:

Alcohol & Drug Treatment
AA/NA
Adult Basic Education
Inmate Legal Assistance Program
Pre-Release
Religious Services
Kairos Prison Ministry
Bible Study
Therapeutic Recreational Programs
Veterans Program
Prison-to-College Pipeline Program
Recidivism Reduction Program
Academic & Vocational Programming
Library Services
Barbering & Cosmetology Services

Family Dynamics Class

**Business Technology** Apparel & Textile Mentoring and Tutoring Life Skills & Anger Management 1A Mental Health Program Art Therapy/Expressions Dance to be Free In 2 Work Food Service Program **Prison Industry** Lifers/Extended Sentences Program Gardening & Landscaping Family Visitation **Garment Factory** The NET "Social Mentoring" "Forget Me Not" Sewing Project NCRC Certifications

\*More program information is available on page 50 in this report.





Superintendent

Brand Huffman

### South Mississippi Correctional Institution

Physical address: 22689 Highway 63 North Mail address: P.O. Box 1419 Leakesville, MS 39451 601-394-5600, ext. 1400

The South Mississippi Correctional Institution (SMCI), was established in 1989. It is the first prison in the state to receive accreditation from the American Correctional Association and the National Commission on Correctional Health Care.

SMCI sits on 360 acres at Leakesville in Greene County. It has 16 housing units and a maximum 3,082 beds. Men classified as minimum, medium, and protective custody are housed there as well as those in disciplinary detention, high risk incentive program, and long-term segregation.

The prison is authorized to have 497 full-time permanent positions and four time-limited positions.

SMCI provides free inmate labor to Greene County and adjacent municipalities and assists other state agencies. Inmates are assigned to the Greene County Road Crew and a mobile work crew.

Inmates can also work in the blueberry operations. The orchard was started at the prison in 2006 as a way to address inmate idleness and to teach inmates a trade skill in the blueberry industry. The blueberries help reduce food cost and serve as a healthier menu option.

Programs offered include: Adult Basic Education, Alcohol & Drug, Religious Programs, Vocational Programs, Inmate Legal Assistance, Pre-Release, and Therapeutic Recreation. The SMCI Education Department offers both Adult Basic Education (ABE) and General Educational Development (GED). Students have access to a full-time counselor. The Alcohol and Drug Program is both short term (12 weeks) and long term (six months) with individual and group counseling for treating alcohol and drug addictions. Other than alcohol and drug education, the classes and groups cover relapse prevention, coping skills, life skills/re-entry and post release, interview skills, anger and stress management, depression management, anxiety management, communication, and relationship skills. Upon successful completion, inmates are awarded a certificate. Services are also provided for community work center inmates and those in SMCI administrative segregation and protective custody units.

The Chaplains Department is responsible for all religious activities at SMCI. In addition to regularly scheduled religious programs, Bible classes are offered whereby the inmates may study together. The department has a pastoral and crisis ministry which includes spiritual guidance counseling during a crisis or grieving period. Chaplains also provide marriage counseling and coordinate the marriage process of those incarcerated. Additionally, this department is responsible for interviewing, training, and supervising volunteers providing a variety of services.

The Vocational Technical Department offers five programs (auto body, auto mechanics, electrical, plumbing and pipefitting, and welding) that enable offenders to become productive citizens after release. The length of each program is 1,300 hours to 2,650 hours. GED classes and tutoring are available at night. Inmates can obtain employment skills through Mississippi Prison Industries Corp.'s clothing manufacture operations.

Through the state's contracted healthcare vendor, VitalCore Health Strategies provides onsite medical services to its offenders and those at the regional facilities in south Mississippi. These onsite services include, but are not limited to, emergency care, infirmary care, dental, optometry, clinical, and pharmaceutical services. Specialty care services are also available through a network of off-site contracted hospitals and specialty care providers.

\*More program information is available on page 50 in this report.





Superintdendent **Chris Loden** 

### **Marshall County Correctional Facility**

Physical address: 833 West St., Holly Springs, MS 38635 Mail address: P.O. Box 5188, Holly Springs, MS 38634-5188 662-252-7111

The Marshall County Correctional Facility opened in June 1996 as a privately operated facility for MDOC. The facility received ACA accreditation in July 1997 and was re-accredited in March 2020. The facility was transferred to full operation and added to the MDOC institutions division in September 2021.

Marshall is authorized to have 153 full-time permanent positions and no time-limited positions.

The facility has the capacity to house 1,000 inmates located on approximately 44 arces at Holly Springs in Marshall County. It has 900 beds spread among eight buildings and six housing units.

The facility houses male inmates only. There was no free labor for the community during this time. The custody levels include minimum and medium.

Programs for fiscial year end as of June 30, 2022, included: Adult Education (GED)
Alcohol and Drug
Anger Management
Barbering
Comupter Skills
Culinary Arts
Faith Based Programs
Financial Literacy
Inside Out Dads
Moral Reconation Therapy
Music

Workforce Readiness

<sup>\*</sup>More program information is available on page 52 in this report.

### 2023 ▶ MDOC Annual Report





Superintendent **Brady Sistrunk** 

### **Walnut Grove Correctional Facility**

Physical address: 1650 MS Highway 492 Mail address: P.O. Box 389 Walnut Grove, MS 39189 601-253-0700

Walnut Grove Correctional Facility was established in 1990. WGCF sits on 72 acres and has an additional 27 acres not connected. Walnut Grove is a small town in Leake County with a population of 1,675.

Walnut Grove is authorized to have 170 full-time permanent positions and no time-limited positions.

From 1996 to 2016, Walnut Grove was operated by privately owned companies and from 1996 to 2012, the facility's mission was to house youthful offenders. In 2012, the facility's mission changed and it housed adult offenders until the state closed the facility in 2016.

In November 2021, the MDOC reopened the facility. The Walnut Grove facility can house 1,496 inmates at full capacity. The inmates are offered several different re-entry programs while housed at the facility including Alcohol and Drug, Anger Management, GED, and Security Threat Management.

\*More program information is available on page 52 in this report.





Warden
Susan Swindle

### **Delta Correctional Facility**

3800 Baldwin Road, CR 540 Greenwood, MS 38930

662-455-7277 (O) 662-455-7300 (F)

The Delta Correctional Facility had previously been closed for a number of years until the Mississippi Department of Corrections took ownership. Under MDOC's initial control, the facility was supervised by the Community Corrections division and served as a Technical Violation Center, a Community Work Center, and a Restitution Center.

In fall 2022, the facility was transferred to the Institutions division and is now designated as a major state facility.

The facility houses approximately 300 female inmates. The facility is now primarily aimed at the rehabilitation and workforce development for adult female inmates. Programs are being developed and plans include, but not limited to, offering Alcohol and Drug Counseling and GED educational programs.

Legislative data for authorized positions was not available due to the facility being admitted to MDOC after the appropriations were made.

\*More program information is available on page 53 in this report.

### 2023 ▶ MDOC Annual Report





Superintendent **Latoya Anderson** 

### Mississippi Correctional Institute for Women

Physical address: 3794 Highway 468 Mail address: P.O. Box 88550 Pearl, MS 39208 601-932-2880 ext. 6720

The Mississippi Correctional Institute for Women (MCIW) is located on the grounds of the Central Mississippi Correctional Facility (CMCF) which was established in 1986 and built on 171 acres in Pearl in Rankin County. Similar to CMCF, the MCIW is the first stop for female individuals sentenced to the Mississippi Department of Corrections (MDOC). It provides initial orientation and classification.

The facility was formerly known as the 720 building complex which housed male inmates until March 2023 when the facility was given its new designation and female inmates replaced the male inmates who were moved to other areas of CMCF. A new chapel to serve the religious needs of the female prison population was completed and dedicated on June 15, 2023.

MCIW houses female inmates of all custody levels (minimum, medium, and close) to include female inmates sentenced to death.

Legislative data for authorized positions was not available due to the facility being admitted to MDOC after the appropriations were made.

\*More program information is available on page 54 in this report.

### **Administrative Remedy Program**

### **MISSION**

Effective April 18, 1994, the Mississippi Department of Corrections, pursuant to 42 U.S.C. section 1997, entitled "Civil Rights of Institutionalized Persons Act" (CRIPA) and part 40 of title 28, code of federal regulations, along with sections 47-5-801 et. seq. Mississippi code, 1972, annotated, installed in all of its institutions and facilities a formal administrative remedy mechanism for use by all inmates committed to the custody of the Department.

The Administrative Remedy Program exists under a Federal Court Order which states that the courts shall not entertain any grievance or complaint of an inmate incarcerated by the MDOC which falls under the purview of Administrative Review Procedures unless and until such inmate shall have exhausted the remedies as provided in such procedures and attached a certificate from the Administrator of the Program to that effect.

It is the policy of the Mississippi Department of Corrections that each inmate will be entitled to invoke the Administrative Remedy Program regardless of any disciplinary, classification, or other administrative or legislative decision to which the inmate may be subject. The good faith use of the administrative remedy process by inmates and the good faith participation in the administrative remedy process by inmates and staff will not result in any informal or formal reprisal. Any action or threat of action against anyone for the good faith use of or good faith participation in the administrative remedy procedure is strictly prohibited.

### PROGRAM APPLICATION

The Administrative Remedy Program applies to all employees of the Mississippi Department of Corrections and all inmates committed to the custody of the Mississippi Department of Corrections. This includes inmates housed at the Mississippi State Penitentiary, Central Mississippi Correctional Facility, South Mississippi Correctional Institution, Marshall County Correctional Facility, Walnut Grove Correctional Facility, Delta Correctional Facility, Mississippi Correctional Institute for Women, private prisons, county regional correctional facilities, Community Work Centers (CWC), restitution centers, house arrest program, county jails, and the Governor's Mansion.

Inmates may submit a request for administrative remedy for situations arising from policies, conditions, or events within the Department of Corrections that affect them personally; including, but not limited to the following:

- 1. Lost Property Claims
- 2. Staff Conduct
- 3. Conditions of Confinement
- 4. Policy and Procedure
- 5. RVR appeals
- 6. Reprisals for Using this Process
- 7. Mail and Packages
- 8. Classification

### 2023 ▶ MDOC Annual Report

### **Number of ARPs Filed**

	MSP	CMCF	SMCI	
MONTH/YR	<b>REGION I</b>	<b>REGION II</b>	<b>REGION III</b>	TOTAL
Jul-22	112	149	184	445
Aug-22	70	150	190	410
Sep-22	107	189	250	546
Oct-22	92	161	207	460
Nov-22	117	185	195	497
Dec-22	103	98	118	319
Jan-23	112	92	207	411
Feb-23	117	153	170	440
Mar-23	145	155	217	517
Apr-23	131	141	186	458
May-23	98	130	171	399
Jun-23	133	144	195	472
TOTAL	1,337	1,747	2,290	5,374
FY 23 Average	111.4	145.6	190.8	447.8

### Number of ARPs Resolved at Step 1

MSP CMCF SMCI **REGION I REGION III TOTAL** MONTH/YR Jul-22 Aug-22 Sep-22 Oct-22 Nov-22 Dec-22 Jan-23 Feb-23 Mar-23 Apr-23 May-23 Jun-23 TOTAL 1,418 2,817 FY 23 Average 53.1 63.4 118.2 234.8

### Number of ARPs Resolved at Step 2

	MSP	CMCF	SMCI	
MONTH/YR	<b>REGION I</b>	<b>REGION II</b>	<b>REGION III</b>	TOTAL
Jul-22	7	17	29	53
Aug-22	9	15	21	45
Sep-22	5	13	22	40
Oct-22	8	27	36	71
Nov-22	6	13	28	47
Dec-22	8	10	17	35
Jan-23	11	12	19	42
Feb-23	2	13	17	32
Mar-23	19	20	15	54
Apr-23	9	27	15	51
May-23	4	16	15	35
Jun-23	13	9	11	33
TOTAL	101	192	245	538
FY 23 Average	8.4	16.0	20.4	44.8

### **Number of ARPs Filed**

MONTH/YR	<b>EMCF</b>	MCCF	WCCF	WGCF	TOTAL
Jul-22	38	23	100	20	181
Aug-22	55	19	59	18	151
Sep-22	66	15	72	43	196
Oct-22	53	24	75	20	172
Nov-22	44	20	61	11	136
Dec-22	0	22	77	15	114
Jan-23	3	19	47	28	97
Feb-23	21	30	76	15	142
Mar-23	16	23	56	26	121
Apr-23	18	22	63	21	124
May-23	14	22	53	30	119
Jun-23	43	29	27	33	132
TOTAL	371	268	766	280	1,685
FY 23 Average	30.9	22.3	63.8	23.3	140.4

### Number of ARPs Resolved at Step 1

MONTH/YR	<b>EMCF</b>	MCCF	WCCF	WGCF	TOTAL
Jul-22	14	0	60	1	75
Aug-22	22	1	55	10	88
Sep-22	1	0	51	26	78
Oct-22	11	1	92	19	123
Nov-22	0	13	49	22	84
Dec-22	0	1	41	6	48
Jan-23	0	0	49	10	59
Feb-23	0	0	55	11	66
Mar-23	8	0	72	52	132
Apr-23	5	0	40	5	50
May-23	2	0	32	0	34
Jun-23	0	0	49	3	52
TOTAL	63	16	645	165	889
FY 23 Average	5.3	1.3	53.8	13.8	74.1

### Number of ARPs Resolved at Step 2

MONTH/YR	EMCF	MCCF	WCCF	WGCF	TOTAL
Jul-22	0	0	13	1	14
Aug-22	0	0	11	0	11
Sep-22	0	0	8	0	8
Oct-22	0	0	8	1	9
Nov-22	0	0	7	2	9
Dec-22	0	0	7	0	7
Jan-23	0	0	7	2	9
Feb-23	0	0	7	2	9
Mar-23	0	0	9	1	10
Apr-23	0	0	9	1	10
May-23	0	0	7	0	7
Jun-23	0	3	6	1	10
TOTAL	0	3	99	11	113
FY 23 Average	0.0	0.3	8.3	1.0	9.4

29

### **Private Facilities**



### **East Mississippi Correctional Facility**

### **Donald Jackson**

10641 Hwy 80 West, Meridian, MS 39301 Phone 601-485-5255

> Facility Opened: April 1999 ACA Accreditation: May 2000

**ACA Re-accreditation:** August 2018-2021 **Staffing:** 46 Non-Security; 182 Security

**Inmate Custody Levels:** Low/Minimum, Medium, High, Special Housing Unit, Restrictive Housing, Extended Restrictive Housing



### Wilkinson County Correctional Facility

Darrell Vannoy, Warden

2999 U.S. Highway 61 North, Woodville, MS 39669 Phone 601-888-3199

Facility Opened: January 1998
ACA Accreditation: February 2021
Staffing: 48 Non-Security; 119 Security

Inmate Custody Levels: Minimum, Medium, Close

\*MDOC contracts with Management Training Corp. to operate EMCF and Wilkinson prisons.

Program information is available on page 51 in this report.

### **Regional Correctional Facilities**

### **Alcorn County**

Josh Davis, warden
2839 South Harper Road, Corinth, MS 38834
Phone 662-286-7085
Facility Opened: June 2011
ACA Accreditation: January 2019
ACA Re-accreditation: January 2022
Staffing: 10 Non-Security; 25 Security
Inmate Custody Level: Medium, Minimum Non-Community

### **Bolivar County**

Ora Starks, warden
2792 Hwy 8 West, Cleveland, MS 38732
Phone 662-843-7478
Facility Opened: November 1999
Re-opened: October 2002
ACA Accreditation: August 2001
ACA Re-accreditation: January 2020 and 2022
Staffing: 16 Non-Security; 47 Security
Inmate Custody Level: Medium, Minimum Non-Community, Minimum Community

### **Carroll-Montgomery County**

Brandon Smith, warden 33714 Hwy 35, Vaiden, MS 39176 Phone 662-464-5440 Facility Opened: May 1999 ACA Accreditation: June 2000 ACA Re-accreditation: November 2022 Staffing: 8 Non-Security; 29 Security Inmate Custody Level: Medium

### **Chickasaw County**

George Dallas, warden
120 Lancaster Circle, Houston, MS 38851
Phone 662-456-3319
Facility Opened: September 2010
ACA Accreditation: December 2011
ACA Re-accreditation: July 2021
Staffing: 14 Non-Security; 22 Security
Inmate Custody Level: Medium, Minimum Non-Community

### **George-Greene County**

Terry Rogers, warden 154 Industrial Park Road, Lucedale, MS 39452 Phone 601-947-9399 Facility Opened: May 2002 ACA Accreditation: January 2004 ACA Re-accreditation: January 2023 Staffing: 6 Non-Security; 32 Security Inmate Custody Level: Medium, Minimum Non-Community, Minimum Community, Joint State County Work Program

### **Holmes-Humphreys County**

Barry Rule, warden
23234 Hwy 12 East, Lexington, MS 39095
Phone 662-834-5016
Facility Opened: November 2000
ACA Accreditation: January 2002
ACA Re-accreditation: January 2023
Staffing: 8 Non-Security; 27 Security
Inmate Custody Level: Medium, Low, Minimum

### **Issaquena County**

Benjamin Davis, warden P.O. Box 220, Mayersville, MS 39113 Phone 662-873-2153 Facility Opened: March 1997 ACA Accreditation: August 2022 Staffing: 4 Non-Security; 37 Security Inmate Custody Level: Medium

### Jefferson-Franklin County

Clifton Kaho, warden
P.O. Box 218, Fayette, MS 39069
Phone 601-786-2284
Facility Opened: May 1997
ACA Accreditation: January 1999
ACA Re-accreditation: June 2022
Staffing: 13 Non-Security; 30 Security
Inmate Custody Level: Medium, High, Low Minimum

### 2023 ▶ MDOC Annual Report

### Kemper-Neshoba County

Sandra Smoot, warden

374 Stennis Industrial Park Road, DeKalb, MS 39328

Phone 601-743-2591

Facility Opened: October 2000 ACA Accreditation: May 2002 ACA Re-accreditation: August 2021 Staffing: 15 Non-Security; 26 Security Inmate Custody Level: Medium, Minimum

### **Leake County**

Cornelius Turner, warden

399 C.O. Brooks Street, Carthage, MS 39051

Phone 601-298-9003

Facility Opened: October 1998
ACA Accreditation: April 2000
ACA Re-accreditation: January 2022
Staffing: 17 Non-Security; 35 Security
Inmate Custody Level: Medium, Minimum Non-Community, Minimum Community, Joint State
County Work Program

### Marion-Walthall County

Derek Mingo, warden

503 South Main St., Columbia, MS 39429

Phone 601-736-3621

Facility Opened: January 1999 ACA Accreditation: January 2001 ACA Re-accreditation: August 2022 Staffing: 5 Non-Security; 25 Security Inmate Custody Level: Medium, Minimum

### **Stone County**

F.D. Brewer, warden

1420 Industrial Park Rd., Wiggins, MS 39577

Phone 601-928-7042

Facility Opened: December 2000 ACA Accreditation: January 2002 ACA Re-accreditation: January 2021 Staffing: 18 Non-Security; 37 Security Inmate Custody Level: Medium

### **Washington County**

Billy Barber, warden

60 Stokes King Rd., Greenville, MS 38703

Phone 662-537-2000

Facility Opened: August 2011 ACA Accreditation: October 2019 ACA Re-accreditation: February 2023 Staffing: 18 Non-Security; 38 Security

Inmate Custody Level: Minimum Non-Community

### Winston-Choctaw County

Neil Higgason, warden

22062 Highway 25 N., Louisville, MS 39339

Phone 662-773-2528

Facility Opened: March 1999 ACA Accreditation: August 2019 ACA Re-accreditation: August 2022 Staffing: 16 Non-Security; 24 Security

Inmate Custody Level: Medium and Minimum

Non-Community

### **Yazoo County**

Gary Edwards, warden

154 Roosevelt Hudson Dr., Yazoo City, MS 39194

Phone 662-751-8484

Facility Opened: September 2010 ACA Accreditation: July 2012 ACA Re-accreditation: April 2023 Staffing: 8 Non-Security; 34 Security

Inmate Custody Level: Medium, Minimum Non-

Community, Minimum Community

# Community Corrections

# Deputy Commissioner



**Nathan Blevins** 



Nathan Blevins has a long and distinguished career in the Mississippi Department of Corrections where he serves as Deputy Commissioner of Community Corrections.

Blevins worked his way through the ranks of Community Corrections to lead the division and serves with the distinction of having a sworn law enforcement officer background.

He began as a probation and parole officer, also known as a field officer, in January 2003, and was promoted to Community Corrections Associate Director and then Community Corrections Director. Seventeen years later, he had become the leader. In addition to managing the supervision of individuals on supervision in Mississippi's three Community Corrections Divisions, he is also in charge of the Emergency Response Teams.

Blevins was a member of the Mississippi State University Police Department for five years before joining the MDOC. He graduated the Mississippi Law Enforcement Officers Training Academy in Pearl.

The Aberdeen native, who grew up in Caledonia, attended East Mississippi Community College, where he earned an Associate of Science Degree and received All-American honors while playing football under the renowned Coach Tom Goode. He went on to receive a Bachelor of Science degree in criminal justice and sociology at Mississippi State University. He served in the Mississippi Army National Guard for nine years.

Blevins, a member of the Omega Psi Phi Fraternity, is the recipient of numerous awards, including Employee of the Month and Employee of the Year Nominee for the MDOC. He also received Top Cop honors while serving in the academy and was nominated for Professional of the Year at MSU. He has completed several courses taught by the FBI and is trained in both basic and advanced SWAT.

### **Facility Locations**

### **Technical Violation Centers**

**Flowood TVC** Flowood, Rankin County

### **Restitution Centers**

**Flowood Restitution Center** Flowood, Rankin County

Madison Restitution Center Canton, Madison County

### **Community Work Centers**

Noxubee Co. CWC Macon

**Quitman Co. CWC**Lambert

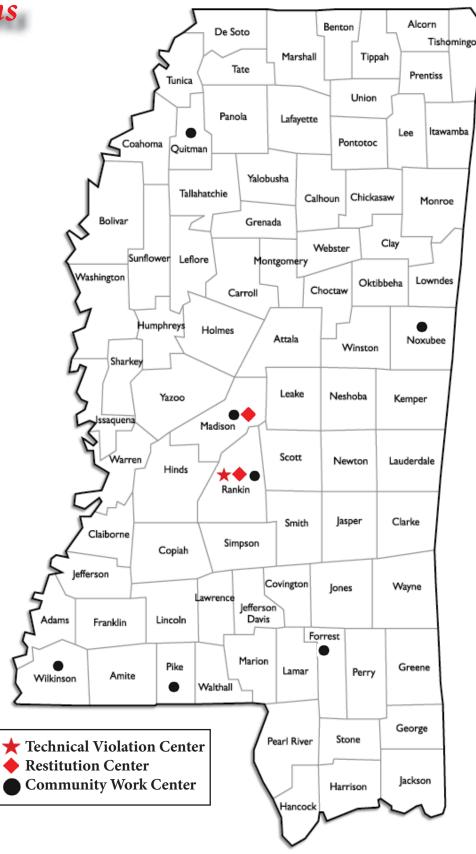
Flowood CWC Flowood

Madison Co. CWC Canton

**Pike Co. CWC** Magnolia

Wilkinson Co. CWC Woodville

**Forrest Co. CWC** Hattiesburg



Community Corrections includes work centers, restitution centers, technical violation centers, and transitional housing. Also, the division is charged with the supervision of individuals who serve their sentences in the community through the following types of releases — house arrest (the Intensive Supervision Program), probation, parole, medical release, and earned release supervision (ERS).

### **FACILITIES**

### **Community Work Centers**

The community work centers include minimum security residents who are provided a gradual re-introduction into community life. The centers provide alcohol and drug counseling, GED preparation, and religious programs. Residents perform a wide range of labor at no cost to city, county, and state government agencies and school districts. This work includes community beautification projects, bridge and road repair work, vehicle maintenance, water and sewer, and sanitation details.

### **Restitution Centers**

The restitution centers assist individuals under the supervision of the state in obtaining employment as a condition of their probationary sentence. They are located in Greenwood, Flowood, and Jackson. Money earned by residents is distributed to crime victims for restitution, courts for court costs and fines, and MDOC for room and board. The remainder of the wages, after taxes, goes to the residents' families or the residents' holding account. Upon completion of the program, the residents are referred to a probation/parole agent for supervision and remain with the agent for their probationary sentence.

### **Technical Violation Center**

The technical violation centers — males only based at the Delta Correctional Facility in Leflore County and females only at the Flowood Community Work Center in Rankin County. The centers were created under House Bill 585, which took effect July 1, 2014. Individuals are sentenced to a TVC for an act or omission that violates a condition or conditions of being placed on community supervision (parole, probation, or post-release supervision). The TVC is designed to address the underlying factors leading to the violation, including substance abuse.

**Transitional Programs** 

Unlike a technical violation center, transitional centers house residents released from the Department of Corrections on parole, probation, or post-release supervision who need temporary housing and services that reduce their risk to re-offend. MDOC has both state-operated and private transitional facilities.

Portions of four community work centers have been converted to serve as transitional centers: Flowood Community Work Center, Noxubee County Community Work Center, Madison County Community Work Center, and Wilkinson County Community Work Center. The MDOC contracts with Crossroads Outreach Ministries in Madison, New Way Mississippi Inc. in Jackson, and Sober Living Residential in Meridian.

### **SUPERVISION**

The Probation & Parole Division is responsible for supervising individuals serving sentences in the community in three regions (North, Central, and South). Each region has a Community Corrections Director (CCD), and that person reports directly to the Deputy Commissioner of Community Corrections.

### **Probation**

Probation is an alternative to incarceration. A circuit judge has the sole authority to order probation for a defendant. Individuals sentenced to probation must successfully complete the requirements imposed by the court.

### **Parole**

Parole is a form of early release from incarceration. Multiple factors are taken into consideration, such as type of offense, institutional conduct, and participation in rehabilitative programs. Whether or not an individual is released early to parole is within the complete discretion of the Mississippi State Parole Board.

### **Intensive Supervision Program**

The Intensive Supervision Program (ISP), commonly referred to as house arrest, provides supervision in a community-setting rather than incarceration. Only a judge can sentence an individual to house arrest. Supervised individuals are required to wear electronic monitoring equipment and are limited in most cases to employment, treatment, and worship services activities. Each individual maintains a custody status and can be immediately placed in an MDOC facility upon violation of the program.

### Earned Release Supervision

Earned Release Supervision is a program whereby an individual eligible under applicable state law, including Mississippi Code § 47-5-138 through § 47-5-140, may earn their conditional release to community supervision through good behavior and performance requirements of the earned time allowance program. Once the individual has met the requirements for release, a probation and parole agent conducts a residence investigation. The residence must be approved prior to release. ERS participants retain custody status. The period of ERS is conducted in the same manner as time on house arrest.

### Medical Release

State law (§ 47-7-4) permits incarcerated individuals with serious medical conditions to be transferred under certain conditions to Community Corrections. The commissioner and the chief medical director may place a nonviolent individual on conditional medical release regardless of time served. Violent offenders must serve at least one year of their sentence before being eligible for conditional medical release.

### **ALTERNATIVES TO INCARCERATION**

### **Drug Court**

Drug court is a specialized court that handles cases of individuals with drug and alcohol dependency. It seeks to rehabilitate participants through treatment and intense supervision with frequent court appearances and random drug testing. It offers the incentive of a chance to remain out of prison and be employed. However, participants can be sanctioned with a prison sentence, if they fail to remain drug-free.

### **Pre-Trial Diversion**

The Pre-Trial Diversion program is an alternative to a felony conviction. Defendants voluntarily submit to supervision ranging from six months to three years. Charges may be dismissed if the period of supervision is successfully completed.

#### **INTERSTATE COMPACT**

Mississippi participates in the Interstate Compact for Adult Offenders. Under the terms of the compact agreement, the MDOC provides courtesy supervision to probationers and parolees from other states in exchange for courtesy supervision of Mississippi's incarcerated individuals residing in other states.

#### **PROGRAMS**

#### Thinking for a Change (T4C)

Thinking for a Change is a cognitive-behavioral therapy model that has been proven to be effective in changing criminological thinking patterns. Thinking for a Change classes are now being offered not only in Institutions but also in Community Corrections.

#### Alcohol and Drug Treatment

Alcohol and drug treatment programs are provided at several community-based residential facilities.

#### **Education**

Adult-based education and high school education equivalency programs (HiSET) are provided at several community-based residential facilities.

#### Resource Assistance Program (R.A.P.)

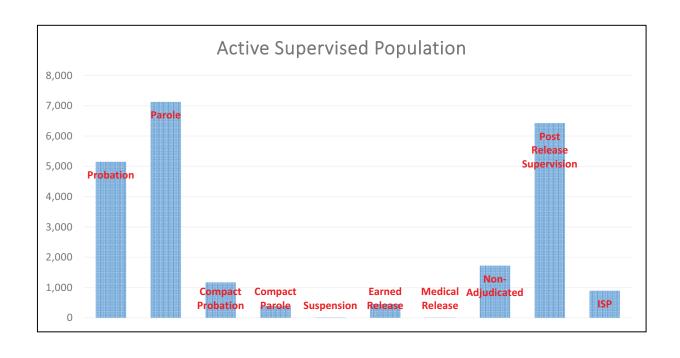
There are 26 R.A.P. program coordinators statewide to assist probation and parole agents in monitoring supervised individuals' treatment needs, employment, and additional barriers to their successful re-entry.

#### **DRUG TESTING**

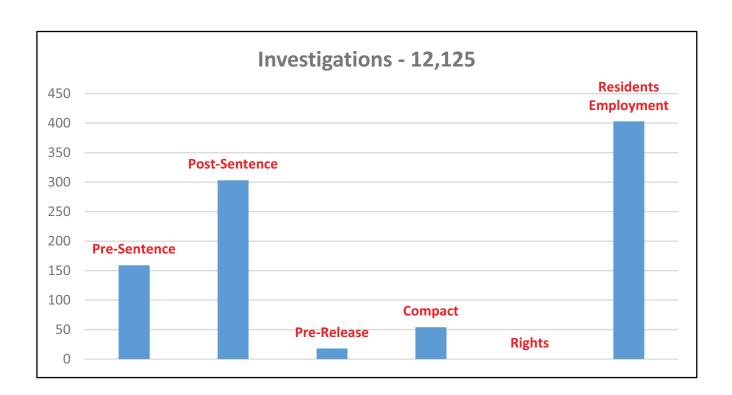
Probation & Parole Agents are responsible for drug testing the offender population each month, either routinely or based upon suspicion.

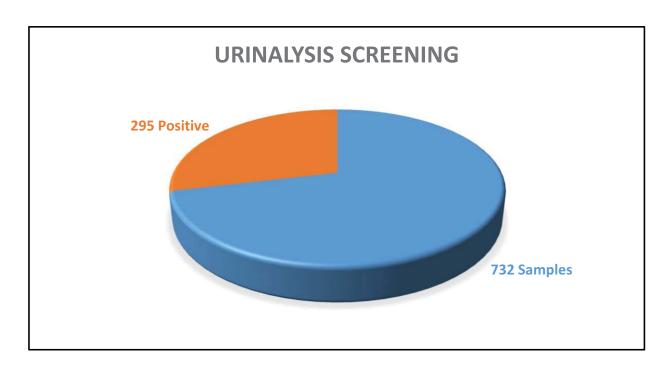
# One Month's Snapshot of Active Supervised Population

Regions		II	III	TOTAL
Probation	1,169	2,416	1,567	5,152
Parole	2,276	2,730	2,123	7,129
Compact Probation	393	284	493	1,170
Compact Parole	131	93	171	395
Suspension	1	9	0	10
Earned Release	151	208	98	457
Medical Release	4	2	0	6
Non-Adjudicated Cases	715	322	686	1,723
Post Release Supervision	2,527	1,482	2,418	6,427
ISP-Court Sentenced	428	206	261	895
TOTAL CASELOAD	7,795	7,752	7,817	23,364



Investigations				
REGION	1	П	Ш	TOTAL
Pre-Sentence	60	25	74	159
Post-Sentence	99	72	132	303
Pre-Release	1	2	15	18
Compact	20	10	24	54
Restoration of Rights	0	0	0	0
Residents/Employment	33	183	187	403
TOTAL	213	292	432	937





Urinalysis	Screening						
ISP COURT SENTENCED AND PRISON RELEASES REGULAR CASELOAD		CWC/REST SAMPLES		RESTITUTION CENTER RESIDENTS, TVC, TRANSITIONAL, RRP			
NUMBER	NUMBER	NUMBER	NUMBER	NUMBER	NUMBER	NUMBER	NUMBER
RUN	POSITIVE	RUN	POSITIVE	RUN	POSITIVE	RUN	POSITIVE
165	61	548	232	15	2	4	0
37	<b>'</b> %	429	%	13	3%	0	%

Alternatives to incarceration						
Drug Court Caseload	1,093	886	1,009	2,988		
Diversion Program	-	-	146	146		

Out-of-State Transports*							
Regions	I	II	III	TOTAL			
Round Trip Total Miles	-	-	-	-			
Total Number of Transports	-	-	-	-			

<sup>\*</sup>No out of state transports were reported.


#### **Collections**

REGULAR CASELOAD							
REGION				II		III	TOTAL
Amount Collected - Supervision Fees		\$248,513.00		\$194,951.50	\$	192,277.00	\$ 635,741.50
Amount Collected - Rest. Ct. Costs & fines	\$	98,411.00	\$	37,414.00	\$	71,065.00	\$ 206,890.00

ISP CASELOAD				
REGION	I	II	III	TOTAL
Amount Collected - Supervision Fees	\$36,661.00	\$18,996.00	\$18,367.00	\$ 74,024.00
Amount Collected - Rest. Ct. Costs & fines	\$5,752.00	\$225.00	\$4,109.00	\$ 10,086.00

TOTAL COLLECTIONS	\$ 926,741.50
-------------------	---------------

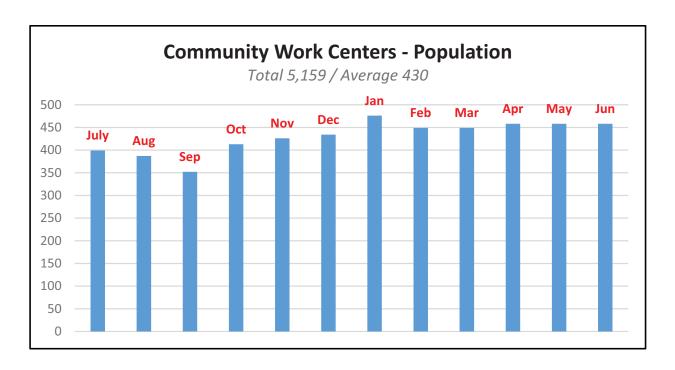
<sup>\*</sup> Restitution, court costs, and fines



#### **Restitution Center Disbursements**

Average Monthly Restitution Population	7
Number Hours Community Service Work	0
Number Hours of Paid Employment	879

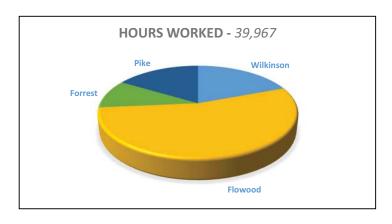
Total Hours 879

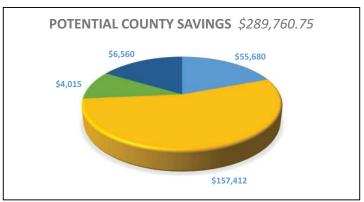


MONTH/YR	<b>REGION I</b>	<b>REGION II</b>	<b>REGION III</b>	TOTAL
Jul-22	121	220	58	399
Aug-22	121	214	52	387
Sep-22	110	212	30	352
Oct-22	129	218	66	413
Nov-22	120	224	82	426
Dec-22	125	206	103	434
Jan-23	136	234	106	476
Feb-23	116	228	105	449
Mar-23	105	227	117	449
Apr-23	89	256	113	458
May-23	89	256	113	458
Jun-23	89	256	113	458
TOTAL	1,350	2,751	1,058	5,159
FY 23 Average	113	229	88	430

## **Community Work Center Incarcerated Labor**

CWCs	Hours Worked July-22- June-23	Minimum Wage	Potential County Savings Total
ALCORN	CLOSED	-	-
BOLIVAR	CLOSED	-	-
QUITMAN	0	\$7.25	\$0.00
LEFLORE	CLOSED	-	-
NOXUBEE	0	\$7.25	\$0.00
WASHINGTON	CLOSED	-	-
<i>YAZ</i> 00	CLOSED	-	-
FLOWOOD	21,712	\$7.25	\$157,412.00
MADISON	0	\$7.25	\$0.00
SIMPSON	CLOSED	-	-
FORREST	4,015	\$7.25	\$29,108.75
GEORGE	CLOSED	-	-
HARRISON	CLOSED	-	-
JACKSON	CLOSED	-	-
JEFFERSON	CLOSED	-	-
PIKE	6,560	\$7.25	\$47,560.00
WILKINSON	7,680	\$7.25	\$55,680.00
TOTAL	39,967	\$7.25	\$289,760.75





#### **INTERSTATE COMPACT**

Mississippi Offenders Supervised in Other States						
Month	Parolees	Probationers	Total			
JUL '22	585	1,225	1,810			
AUG '22	558	1,140	1,698			
SEP '22	564	1,177	1,741			
OCT '22	567	1,229	1,796			
NOV '22	567	1,248	1,815			
DEC '22	559	1,236	1,795			
JAN '23	552	1,251	1,803			
FEB '23	547	1,269	1,816			
MAR '23	547	1,282	1,829			
APR '23	547	1,293	1,840			
MAY '23	545	1,313	1,858			
JUN '23	556	1,320	1,876			
TOTAL	6,694	14,983	21,677			

Offenders Supervised in Mississippi for Other States			
Month	Parolees	Probationers	Total
JUL '22	482	1,307	1,789
AUG '22	448	1,219	1,667
SEP '22	460	1,269	1,729
OCT '22	462	1,309	1,771
NOV '22	463	1,326	1,789
DEC '22	467	1,362	1,829
JAN '23	461	1,351	1,812
FEB '23	458	1,356	1,814
MAR '23	457	1,354	1,811
APR '23	456	1,361	1,817
MAY '23	458	1,361	1,819
JUN '23	453	1,361	1,814
TOTAL	5,525	15,936	21,461

Average Population	Mississippi Offenders Supervised in Other States	Offenders Supervised in Mississippi for Other States
Parolees	558	460
Probationers	1,249	1,328

# ISP ADMISSIONS FY 2023 COUNTY OF CONVICTION

COUNTY	Offenders	Percent
ADAMS	2	0.22%
ALCORN	15	1.61%
AMITE	1	0.11%
ATTALA	18	1.94%
BENTON	2	0.22%
BOLIVAR	7	0.75%
CALHOUN	11	1.18%
CARROLL	8	0.86%
CHICKASAW	14	1.51%
CHOCTAW	2	0.22%
CLAIBORNE	3	0.32%
CLARKE	3	0.32%
CLAY	1	0.11%
COPIAH	1	0.11%
COVINGTON	2	0.22%
+DESOTO	34	3.66%
FORREST	26	2.80%
GEORGE	2	0.22%
GREENE	6	0.65%
GRENADA	13	1.40%
+HANCOCK	28	3.01%
+HARRISON	113	12.16%
+HINDS	45	4.84%
HOLMES	1	0.11%
HUMPHREYS	1	0.11%
ITAWAMBA	17	1.83%
JACKSON	11	1.18%
JASPER	1	0.11%
JEFF DAVIS	2	0.22%
JEFFERSON	1	0.11%
JONES	22	2.37%
+LAFAYETTE	30	3.23%
LAMAR	14	1.51%
LAUDERDALE	21	2.26%
LAWRENCE	2	0.22%
LEAKE	4	0.43%
+LEE	61	6.57%

COUNTY	Offenders	Percent
LEFLORE	6	0.65%
LINCOLN	8	0.86%
LOWNDES	11	1.18%
MADISON	21	2.26%
MARION	23	2.48%
+MARSHALL	32	3.44%
MONROE	11	1.18%
MONTGOMERY	2	0.22%
NESHOBA	5	0.54%
NOXUBEE	1	0.11%
OKTIBBEHA	3	0.32%
PANOLA	2	0.22%
+PEARL RIVER	26	2.80%
PERRY	2	0.22%
PIKE	9	0.97%
PONTOTOC	16	1.72%
+PRENTISS	29	3.12%
+RANKIN	35	3.77%
SIMPSON	4	0.43%
STONE	7	0.75%
SUNFLOWER	2	0.22%
TALLAHATCHIE	3	0.32%
TATE	2	0.22%
TIPPAH	9	0.97%
TISHOMINGO	18	1.94%
TUNICA	1	0.11%
UNION	13	1.40%
WALTHALL	5	0.54%
WARREN	5	0.54%
WASHINGTON	12	1.29%
WAYNE	1	0.11%
WEBSTER	3	0.32%
WILKINSON	1	0.11%
WINSTON	13	1.40%
YALOBUSHA	3	0.32%
YAZOO	6	0.65%
NOT AVAILABLE	4	0.43%
TOTAL	899	100.00%

# Programs, Education Re-Entry

# Deputy Commissioner



Pedro C. Moreno



Pedro C. Moreno is the Deputy Commissioner for the Division of Programs, Education, Re-entry, and Vocational Rehabilitation. Mr. Moreno comes to MDOC with 30 years of experience in corrections, law, social rehabilitation, and economic development, and has worked with the federal government as well as state government. He has also served in the non-profit sector.

Moreno has also served as principal deputy director and advisor to the Assistant Secretary at the Administration for Children and Families at the U.S. Department of Health and Human Services in Washington, D.C. In that capacity, he served as designee to the National Institute of Corrections Advisory Board and as a member of the Federal Interagency Task Force on Re-entry and Prisoner Rehabilitation.

Moreno also had oversight of Responsible and Involved Fatherhood programs, waivers and flexibilities due to COVID, and coordination of social rehabilitation programs. He also developed and worked as national director for the Warden Exchange, a highly successful professional development program sponsored by Prison Fellowship as a transformational leadership program for prison CEOS and included wardens from San Quentin, Army Disciplinary Barracks at Fort Leavenworth, Rikers Island Jail Complex, and other correctional facilities in over 30 States.

Moreno has served as Deputy Secretary (Deputy Commissioner) at the Kansas Department of Social and Rehabilitation Services and in a similar position as Deputy Director for Operations at the Florida Agency for Persons with Disabilities. In each position, he had oversight of a \$1 billion budget and a staff of about 2,800, including highlevel managers, and had close supervision of multiple detention centers including for sexual predators.

Moreno has also served as counselor to the Deputy Director for Demand Reduction at The White House Drug Policy Office (OND-CP), dealing with substance abuse including among prisoners, and as senior advisor to the Assistant Secretary for Children and Families at the Health and Human Services Department.

Moreno is an attorney with a master's in law and economic development from The Fletcher School of Law and Diplomacy at Tufts University and completed the Specialization in Negotiation and Dispute Resolution at Harvard Law School.

Moreno has traveled in 67 countries on all continents. He has three children.

The Division of Programs, Education, and Re-Entry plays an integral part in the operations of the state's correctional facilities. The division provides programs and services designed to improve the incarcerated resident and their chances of success upon release and to comply with court orders.

The program component includes: education, Adult Basic Education (ABE), General Education Degree (GED), vocational programs, pre-release, religious and volunteer services, administrative remedy program, re-entry program, inmate legal assistance program, Mississippi Prison Industries, Recidivism Reduction Program (RRP), and the youthful offender program.

#### **EDUCATION**

The mission of the schools is to offer classes that will enable all returning citizens who desire training to enroll, succeed, and return to their communities as productive citizens with the skills needed to succeed in the workforce.

The Education Department provides training that meets the academic, workplace development, and vocational needs of returning citizens. Adult education and vocational classes are offered at the three state institutions: Mississippi State Penitentiary at Parchman (MSP), Central Mississippi Correctional Facility (CMCF), and South Mississippi Correctional Institution (SMCI). Vocational night classes are offered at MSP through Mississippi Delta Community College.

Academic classes for youthful residents 17 years of age and younger are provided at the Youthful Offender Unit (YOU) School at CMCF. Adult education classes are also offered at the private and regional facilities along with vocational classes at some of the private and regional facilities.

College classes are offered at no cost at MSP through Mississippi Delta Community College and at CMCF through Hinds Community college. Funding was possible through the Mississippi Humanities Council. Mississippi Gulf Coast Community College offered college classes at George County and Stone County Correctional Facilities through Pell ESI. Residents who wish to enroll in additional college classes may take correspondence courses but are responsible for their college tuition fees.

The MDOC served people in the Adult Education Division and offenders in Vocational Education. Other programs include Smart Start Certifications, National Career Readiness Certification (NCRC), and the National Center for Construction Education and Research (NCCER).

#### **RE-ENTRY**

The mission and vision for the Re-Entry Department is to help returning citizens and communities move forward by enhancing re-entry partnerships. The MDOC has partnered with numerous agencies and have implemented several programs to assist returning citizens. A few examples of this collaboration include working with Feeding the Gulf Coast Outreach Program (SNAP), Department of Human Services (Child Support), Governor's Job Fair Network (Reentry Job Fair), and ASC (Housing).

MDOC launched the SSI/SSDI Outreach, Access, and Recovery Program (SOAR). The program is designed to increase the number of SSI/SSDI approvals for incarcerated residents at risk of homelessness and those with serious mental illnesses and other disabilities. The goal is to have SOAR-trained staff across the agency.

#### PRE-RELEASE

Pre-Release assists returning citizens with identifying career interest, developing resumes, conducting job searches, becoming financial aware and developing new positive behaviors that will impact their real world experience. Pre-Release also assists individuals with educational needs through the Adult Education Program in which they may also complete GED preparation, remedial education, and adult literacy.

Incarcerated residents participate in Thinking for a Change (T4C), and Moral Reconation Therapy - cognitive behavioral programs addressing the cognitive social and emotional needs. Participants can receive the National Career Readiness Certification (NCRC), which certifies the work skills needed for success in jobs across industries and occupations.

#### INCARCERATED VETERANS PROGRAM

The MDOC offers U.S. military veterans a holistic, full-service therapeutic community at the Central Mississippi Correctional Facility. Any classified inmate is eligible for the program provided that he or she is a verified veteran, served a minimum one day of active duty service, has any discharge other than dishonorable, and has verifiable DD214. The Incarcerated Veterans Program houses approximately 70 inmates and priority is given to those with less than 18 months remaining on their sentence. The goal of the program is to reduce recidivism through development of job skills and employment placement prior to release. To achieve this goal, the program offers a 30-hour weekly curriculum core courses. Mandatory classes include cognitive behavioral programs, life skills, and online courses. Additionally, electives include: NCCER trade courses, The Better Man Lecture Series, substance abuse education group sessions, and Retrieving Freedom Dog Training.

# **Alcohol and Drug Treatment Programs**

The mission of the Alcohol and Drug (A&D) Program is to provide clinical treatment and rehabilitation services to individuals who have co-occurring mental health conditions or who have committed an alcohol and/or drug crime(s). The goal is to address the substance use disorder using evidence-based curriculums (e.g., Cognitive Behavioral Therapy, Dialectical Behavioral Therapy, 12-step facilitation, mindfulness, meditation classes, Betty Ford On Demand Living in Balance Curriculum, art therapy, along with psychoeducation about drugs of abuse and clinical treatment team meetings) aimed at correcting ineffective behaviors and unhelpful thought patterns. These clinical A&D services are provided to offenders who are court ordered to alcohol and drug treatment, parole pending completion, Intensive Supervision Program, MDOC referral or volunteer.

The Alcohol and Drug Program also provides re-entry referrals to offenders discharging for primary and secondary A&D treatment facilities, Alcoholics Anonymous, Narcotics Anonymous and Cocaine Anonymous meetings and home placement recommendations. In most cases, through interdisciplinary treatment team meetings and planning, offenders are offered tailored transition plans prior to discharge from our treatment programs.

**Mississippi State Penitentiary (MSP)** provides an A&D program for offenders with at least six to 30 months remaining in their sentence. The A&D Treatment Center units house 100 treatment beds, group rooms and classrooms.

Central Mississippi Correctional Facility (CMCF) provides both a 12-week traditional A&D program and a long-term program (6 months to 12 months) for female and male offenders. In addition, a 12-week treatment program is available for special needs (disability) male offenders. The traditional 12-week A&D program based on principles of Alcoholics Anonymous is provided for special needs (disability) offenders at Central Mississippi Correctional Facility. A 12-week basic A&D psychoeducation program is provided to eligible offenders housed in high risk, lockdown, and protective custody units.

The A&D Residential Treatment Program is designed to treat incarcerated individuals who have been court ordered for Substance Use Disorders treatment (SUDS) or referred by the Parole Board or MDOC. The program is designed to: 1) improve identification of co-occurring disorder diagnoses by utilizing the Global Assessment of Individual Needs (GAIN-Q3); 2) provide empirically validated substance use disorder(s) (SUDS) treatment programming; and 3) provide integrated pre and post-release treatment and recovery support services. Services are provided by MDOC and Region 8 Mental Health behavioral specialists funded through the Department of Mental Health.

**South Mississippi Correctional Institution (SMCI)** provides both a traditional 12-week A&D program and a long term (six month) program for general population offenders.

The Residential Substance Abuse Treatment (RSAT) Program is operated in the Flowood, Pike and Quitman Community Pre-Release Centers for offenders who are within six months to one year of release. The offenders provide work in the community during the day and attend A&D clinical treatment in the evening.

# **Programs by Facility**

#### **MISSISSIPPI STATE PENITENTIARY**

Program Area	Enrollment Capacity	Program Length
Adult Education	100	Open Entry/Exit
Automotive Body Repair & Services	15(D)15(N)	1,600 Hours
Automotive Mechanics Technology	15(D)15(N)	1,750 Hours
Carpentry	15(D)15(N)	1,750 Hours
College Courses – MDCC	45	Semester
Culinary Arts	15(D)	1,600 Hours
Diesel Equipment Repair & Services	15(D)	1,200 Hours
Electrical	15(D)15(N)	1,450 Hours
Experiencing God	20	3 Months
Heating, Ventilation, Air Conditioning & Refrigeration	15(D)15(N)	1,900 Hours
Horticulture Service Op & Mgmt.	15(D)15(N)	1,750 Hours
New Orleans Baptist Seminary – Men	40	Four Years
Small Engine Repair	15(D)15(N)	1,600 Hours
Smart Start	30	45 Hours
Welding	15(D)15(N)	1,400 Hours

#### **CENTRAL MISSISSIPPI CORRECTIONAL FACILITY**

Program Area	Enrollment Capacity	Program Length
Adult Basic Education	125	Open Entry/Exit
Apparel & Textiles	15	1,200 Hours
Business Technology	15	1,200 Hours
Cosmetology	15	1,500 Hours
Family and Consumer Science	15	1,200 Hours
Smart Start	30	45 Hours
Upholstery	15	1,200 Hours

#### YOUTHFUL OFFENDER UNIT SCHOOL (YOU)

Program Area	<b>Enrollment Capacity</b>	Program Length
Adult Education	42	Open Entry/Exit
Custodian/Caretaker	10	1,500 Hours
Barber/Hairstylist	10	1,500 Hours
Cognitive Behavior Therapy	42	3 Months
Alcohol & Drug	42	3 Months
Anger Management	42	12 Sessions

#### SOUTH MISSISSIPPI CORRECTIONAL INSTITUTION

Program Area	<b>Enrollment Capacity</b>	Program Length
Adult Basic Education	100	Open Entry/Exit
Auto Body Repair	15	1,600 Hours
Automotive Mechanics	15	1,860 Hours
Electricity	15	1,450 Hours
Plumbing & Pipefitting	15	1,675 Hours
Smart Start	30	45 Hours
Welding	15	1,400 Hours

#### **EAST MISSISSIPPI CORRECTIONAL FACILITY**

Program Area	Enrollment Capacity	Program Length
Adult Education	342	Open Entry/Exit
Alcohol & Drug (Long-Term)	126	9 Months
Alcohol & Drug (Short-Term)	60	3 Months
Anger Management	72	4 Months
Bible Study	105	3 Months
Coping with Anger	30	1 ½ Months
Experiencing God	15	3 Months
Facility Care/Core	15	460 Hours
Inside Out Dads	10	3 Months
Making the Most of Yourself	81	2 Months
Moral Reconation Therapy	49	12 Sessions – Varies
Music/Art Appreciation	15	1 ½ Months
Open Office Computer	60	3 Months
Parenting	25	3 Months
Pathway to Change – RDAP	66	Open Entry/Exit
Thinking for a Change	36	4 Months

#### WILKINSON COUNTY CORRECTIONAL FACILITY

Program Area	<b>Enrollment Capacity</b>	Program Length
Adult Education	128	Open Entry/Exit
Alcohol & Drug (Long Term)	40	6 Months
Alcohol & Drug (Short Term)	25	3 Months
Arts and Crafts	10	1 ½ Months
Bible Study	65	1 Year
Character Development	25	2 Months
Conduit	25	3 Months
Discipleship	13	1 ½ - 2 Months
Facility Care/Core - NCCER	20	460 Hours
House of Healing	15	6 Months
In-Cell Journals	40	Open Entry/Exit
Inside Out Dads	10	3 Months
Moral Reconation Therapy	25	12 Sessions – Varies
Responsible Living	10	1 ½ Months
Satellite Education	25	Open Entry/Exit

#### MARSHALL COUNTY CORRECTIONAL FACILITY

Program Area	<b>Enrollment Capacity</b>	Program Length
Adult Education	98	Open Entry/Exit
Alcohol & Drug (Long-Term)	25	6 Months
Alcohol & Drug (Short-Term)	25	3 Months
Barbering	10	1500 Hours
Cage your Rage (Anger Management)	25	2 Months
Culinary Arts	20	6 Months
Faith Based Programs	20	2 Months
Financial Literacy	25	3 Months
Inside Out Dads	25	3 Months
Moral Reconation Therapy	60	12 Sessions – Varies
Moral Reconation Therapy	60	12 Step Program
Music	20	6 Months
Computer Skills	36	6 Months
Workforce Readiness	25	6 Months

#### WALNUT GROVE CORRECTIONAL FACILITY

Program Area	<b>Enrollment Capacity</b>	Program Length
Adult Education (Basic, GED)	25	TBD
Alcohol & Drug (Long-Term Therapeutic)	30	6 Months
Alcoholics Anonymous and Narcotics Anonymous	30	6 Months
Anger Management	15	12 weeks
CPR Training	10	4 hours
Digital Skills	11 per class	6 weeks
Financial Literacy	15	12 weeks
Real World Budgeting	12	2 hours
Redeemed Readers	25	12 weeks
Religion - Moral Reconation Therapy	15	12 weeks
Religion - Spiritual Growth	30	12 weeks
Religion - Kairos	24	1 weekend
Religion - Malachi Dads	15	16 weeks
Thinking for a Change	15	10 weeks
Vocational - Forklift and Certification	10 per week	8 hours
Vocational - NCCER Carpentry	10	10 months
Vocational - NCCER Core	36/12 per class	12 weeks
Vocational - NCCER Welding	4	10 months
Vocational - PEER Support Specialist Training	5 per month	35 hours
Vocational - Smart Start	25	45 hours

# **Programs, Education, Re-Entry**

### DELTA CORRECTIONAL FACILITY

Program Area	<b>Enrollment Capacity</b>	Program Length
HiSET (GED)	20	40 hour curriculum
Mississippi Valley State University	unlimited	15 week semesters
Re-Entry Academy	20	4-6 months
Mississippi Rehabilitation Initiative (MRI)	25	6 months
Moral Reconation Therapy (MRT)	15	16 weeks
Substance Abuse Disorder (A&D) - short term	40	3 months
Substance Abuse Disorder (A&D) - long term	40	6 months
Veterans Program	7	3 years
Commercial Driver's License (CDL)	14	120 hour curriculum
Computer Technology	12	12 weeks per level
Core	20	8 weeks
Cosmetology	20	1500 hour curriculum
Forklift	10	15 hour curriculum
iCEV	57	self paced
Welding (GMAW, FCAW, SMAW)	10	6 & 10 weeks
Getting Ahead While Getting Out (GAWGO)	12	6 months
Hannah's Gift	20	12 weeks
Threshold Program	20	12 weeks
Anger Management	20	8 weeks
Book Club	20	ongoing
Domestic Violence	20	6 weeks
Post Traumatic Stress Disorder (PTSD)	10	8 weeks
Relapse Prevention	25	ongoing
Sewing and Upholstery	16	6 weeks
Small Engine Repair	20	12 weeks
Spanish	20	12 weeks
Women's Empowerment and Restoration (WEAR)	20	12 weeks
Veterinary Medical Applications	20	24 weeks

#### MISSISSIPPI CORRECTIONAL INSTITUTE FOR WOMEN

Discount of the Contract of th		In
Program Area	Enrollment Capacity	Program Length
Adult Education	90	ongoing
Faith Based 1A Program	32	6 months
Substance Abuse Disorder (Alcohol & Drug)	136	3-6 months
Anger Management	15	2 months
Cardiopulmonary resuscitation (CPR)	20	1 day
Crochet	8	6 months
Etiquette	15	12 weeks
Getting Ahead While Getting Out (GAWGO)	30	6 months
Grief Share	15	12 weeks
Independent Studies (packet work)	30	6 months
Introduction to Spanish	15	3 months
Jewelry Techniques	6	ongoing
Keyboarding	15	3 months
Keystone K-12	24	ongoing
Leadership	25	12 weeks
Moral Reconation Therapy (MRT)	10	12 weeks
Pre-Release (must be within two years of release)	24	3 months
Sew 2 Sow	5	9 months
Thinking for a Change	24	12 weeks
Music- Sound Technology	6	ongoing
Music- Individual Practice	14	ongoing
Music- MCIW Band- State Issue	8	ongoing
Hinds Community College- English Composition 2	16	16 weeks
Hinds Community College- Psychology	16	16 weeks
Hinds Community College- World Civilizations 2	16	16 weeks
Re-Entry Academy- Reaching Your Potential	15 per class	8 weeks (5 days wk)
Re-Entry Academy- Being Better Lecture	15 per class	2 weeks (2 days wk)
Re-Entry Acadeny- Anger Management	15 per class	1 week
Re-Entry Academy - Skill Up (Smart Start)	15 per class	45 class hours
Re-Entry Academy- Criminology/Sociology	15 per class	1 week (4 days wk)
Re-Entry Academy- Not on My Watch	15 per class	3 class hours
Re-Entry Academy- Simulation	15 per class	3 class hours
Re-Entry Academy- Parenting	15 per class	1 week (5 days wk)
Re-Entry Academy- Grief	15 per class	1 week (5 days wk)
Business Technology	38	4 months to 1 year
Forklift	15	1 week
iceV	15	4-6 weeks
Angel Hearts	8	4-5 months
Angel's Eyes	16	4 months
Better Me	24	1 year
Celebrate Recovery	50	6 months
It's Not Supposed to Be This Way	15	3 months
Mary and Martha 1	17	2 months
Mary and Martha 2	32	2 months
Leaders and Losers	15	12 weeks
One in a Million	15	2 months
		+
One in Art	8	1 year
Seminary The Change	30	4 years
The Chosen	15	3 months

## **Programs, Education, Re-Entry**

#### ALCORN COUNTY REGIONAL CORRECTIONAL FACILITY

Program Area	<b>Enrollment Capacity</b>	Program Length
Adult Education	30	Open Entry/Exit A
Alcohol & Drug (Long Term)	15	6 Months
Alcohol & Drug (Short Term)	15	3 Months
Anger Management	15	3 Months
Bible Courses – Correspondence	Open	Varies
College Courses – NEMCC	Open	Semester
Discipleship	25	3 Months
Life Skills	10	3 Months
Money Management	15	3 Months
Moral Reconation Therapy	10	12 Sessions – Varies
Parenting – Inside Out Dads	20	3 Months
Pre-Release	15	3 Months

#### **BOLIVAR COUNTY REGIONAL FACILITY**

Program Area	<b>Enrollment Capacity</b>	Program Length
Adult Education	10	N/A
Alcohol & Drug (Long-Term)	30	6 Months
Alcohol & Drug (Short -Term)	Not applicable	Not applicable
Anger Management	12	3 Months
Moral Reconation Therapy	10	12 Sessions
Pre-Release	10	3 Months
Religious (Principles of Salvation)	50	4 Session (1 Year)

#### **CARROLL-MONTGOMERY REGIONAL CORRECTIONAL FACILITY**

Program Area	<b>Enrollment Capacity</b>	Program Length
Adult Education	50	Open Entry/Exit
Alcohol & Drug (Short-Term)	50	3 Months
Anger Management	50	3 Months
Auto Body Repair	10	15 – 20 Weeks
Automotive Repair	15	3 Months
Basic Computer (intro to coding)	20	4 Months
Commercial Driver's License (CDL)	25	6 Months
Discipleship	50	3 Months
Horticulture	15	5 Months
Life Skills	25	3 Months
NCCER (Carpenter)	15	4 Months
NCCER (HVAC)	15	4 Months
Small Engine Repair	15	5 Months
Workforce Readiness	15	3 Months

#### CHICKASAW COUNTY REGIONAL CORRECTIONAL FACILITY

Program Area	<b>Enrollment Capacity</b>	Program Length
Adult Education	50	Open Entry/Exit
Alcohol & Drug (Long-Term)	25	6 Months
Alcohol & Drug (Short-Term)	25	3 Months
Anger Management	10	3 Months
Animal Science	20	3 Months
Basic Computer Skills	10	3 Months
Basic Typing	10	Open Entry/Exit
Bible College	25	3.5 Years
Celebrate Recovery	10	4 Months
Cognitive Behavior Therapy	10	3 Months
Discipleship	50	6 Months
Fatherhood	15	3 Months
Forestry	20	3 Months
Greek	12	1 Year
Horticulture	20	6 Months
Guitar – Basic, Intermediate, Advanced	15	3 Months
Inside Out Dads	10	3 Months
Life Skills (Phase I, II, III, and IV)	8 per phase	3 Months per Phase
Moral Reconation Therapy	15	12 Sessions-Varies
Salt and Light	15	4 Months
Smart Start	4	45 Hours
Inside Out Dads	10	3 Months
Life Skills (Phase I, II, III, and IV)	8 per phase	3 Months per Phase
Moral Reconation Therapy	15	12 Sessions-Varies

#### **GEORGE-GREENE COUNTY CORRECTIONAL FACILITY**

Program Area	<b>Enrollment Capacity</b>	Program Length
Adult Education	35	Open Entry/Exit
Alcohol & Drug (Short-Term)	30	3 Months
College Courses - PRCC	Open	Semester
HVAC	20	9 Months
Life Skills	50	3 Months
Smart Start	20	45 Hours

#### **HOLMES-HUMPHREYS COUNTY CORRECTIONAL FACILITY**

Program Area	<b>Enrollment Capacity</b>	Program Length
Adult Education	50	Open Entry/Exit
Alcohol & Drug (Short Term)	50	8 Weeks
Basic Computer	10	16 Weeks
Carpentry	10	2 Months
Celebrate Recovery I & II	25	8 Weeks
Life Skills	15	16 Weeks
Religious (Salt & Light)	50	10 Weeks
Welding	10	6 Weeks

## **Programs, Education, Re-Entry**

#### ISSAQUENA COUNTY CORRECTIONAL FACILITY

Program Area	Enrollment Capacity	Program Length
Adult Education	25	Open Entry/Exit
Alcohol & Drug (Short-Term)	35	3 Months
Authentic Manhood	35	36 Weeks
Basic Computer	12	2 Months
Discipleship	55	Open Entry/Exit
Life Skills	25	3 Months
Pre-Release	25	2 Months

#### JEFFERSON-FRANKLIN COUNTY CORRECTIONAL FACILITY

Program Area	<b>Enrollment Capacity</b>	Program Length
Adult Education	20	Open Entry/Exit
Alcohol & Drug (Short Term)	25	3 Months
Anger Management	30	3 Months
Basic Computer	10	2 Months
Bible College	Open	Varies
Discipleship	50	10 – 12 Weeks
Life Skills	30	3 Months
NCCER Construction	35	3 Months
Pre-Release	30	3 Months
Second Language	30	3 Months
Smart Start	30	3 Months

#### KEMPER-NESHOBA COUNTY CORRECTIONAL FACILITY

Program Area	<b>Enrollment Capacity</b>	Program Length
Adult Education	35	Open Entry/Exit
Alcohol & Drug (Short-Term)	42	3 Months
Basic Computer Skills	10	3 Months
Discipleship	84	3 Months
Life Skills/Pre-Release	42	6 Months

#### LEAKE COUNTY CORRECTIONAL FACILITY

Program Area	Enrollment Capacity	Program Length
ABE	25	Open Entry/Exit
Adult Education	60	Open Entry/Exit
Alcohol & Drug (Short-Term)	25	3 Months
Anger Management	25	3 Months
Animal Science	20	3 Months
Art	15	3 Months
Basic Computer Skills	10	3 Months
Carpentry/Millwork	10	3 Months
Discipleship	300	3 Months
Electrical class	30	3 Months
Forestry	20	3 Months
GED	5	Open Entry/Exit
Horticulture	20	3 Months
HVAC	10	3 Months
Literacy	5	Open Entry/Exit
NCCER Core	35	45-60 days
Smart Start	15	3 Months
Spanish	16	3 Months

#### MARION-WALTHALL COUNTY CORRECTIONAL FACILITY

Program Area	Enrollment Capacity	Program Length
Adult Education	40	Open Entry/Exit
Alcohol & Drug (Short-Term)	40	3 Months
Basic Computer Skills	10	3 Months
Basic Welding	10	3 Months
CDL Permit Preparation	20	3 Months
Changing Our Minds Progressively (COMP)	25	3 Months
Discipleship	35	3 Months
Fundamentals of Credit	20	3 Months
Re-Invention Development	20	3 Months

#### STONE COUNTY CORRECTIONAL FACILITY

Program Area	Enrollment Capacity	Program Length
Adult Education	35	Open Entry/Exit
Alcohol & Drug (Short-Term)	20	40 Hours
Building Trades	15	1,560 Hours
College Courses – MGCCC	Open	Semester
Discipleship 1, 2 & 3	50	1 ½ years
Grace for Addiction	24	3 Months
Gulf Coast Bible College	Open	Varies
Life Skills/Pre-Release/NCRC	20	6 Months
Pipe-Fitting	15	1,000 Hours
Titus Bible College	Open	Varies

#### WASHINGTON COUNTY REGIONAL CORRECTIONAL FACILITY

Program Area	<b>Enrollment Capacity</b>	Program Length
Adult Continuing Education	50	Open Entry/Exit
Adult Education	50	Open Entry/Exit
Alcohol & Drug (Long-Term)	25	6 Months
Alcohol & Drug (Short-Term)	25	3 Months
Anger Management	20	6 Months
Basic Computer Skills	54	2 Months
Celebrate Recovery	Open	3 Months
Discipleship	30	3 Months
Leadership	30	3 Months
Parenting	20	6 Months
Salt & Light Ministry	20	6 Months

#### WINSTON-CHOCTAW CORRECTIONAL FACILITY

Program Area	nrollment Capaci	Program Length
Adult Education	50	Open Entry/Exit
Alcohol & Drug (Short-Term)	14	3 Months
Basic Computer Skills	N/A	N/A
Carpentry	10	3 Months
Discipleship	80	3 Months
Horticulture	20	3 Months
Life Skills – Employment Skills	14	3 Months
Salt and Light	48	9 Months

#### YAZOO COUNTY REGIONAL CORRECTIONAL FACILITY

Program Area	hrollment Capacit	Program Length
Adult Education	15	Open Entry/Exit
Alcohol & Drug (Short-Term)	25	3 Months
Anger Management	28	3 Months
Basic Computer Skills	15	3 Months
Bible Study (Discipleship)	25	3 Months
General Education Diploma (GED)	33	Open Entry/Exit
NCCER Core (new)	15	3 Months
Parenting	28	3 Months
Pre-Release/Smart Start	21	3 Months
ServeSafe (new)	28	3 Months

# Workforce Development

# Deputy Commissioner



**Bradley Lum** 



Throughout his professional life, Bradley Lum has spent his time leading people and developing effective organizational cultures. As a teacher and coach, lawyer, consultant, and business executive, he's consistently been required to cast a vision and implement a plan. Bradley is very serious about pursuing greatness in all facets of life. He likes to make things better, in whatever way he can. He finds, so often, that success follows an expectation of excellence.

Lum was appointed as Deputy Commissioner of Workforce Development for the MDOC. Lum expects that his team can find solutions related to second chance hiring and long-term sustainability for returning citizens.

After graduating from high school in 2001, Lum attended the University of Mississippi where he played four years on the baseball team. He moved to Jackson and accepted his first job as a teacher and baseball coach at a large high school. He transitioned two years later to a community college as a baseball coach and academic advisor.

Lum then changed career paths when he enrolled at Mississippi College School of Law to begin his legal education for a career in law and business. While in law school, he married, started a family, ran for the Mississippi House of Representatives, and worked in a law and government relations firm.

After graduation, Lum founded a law firm focused on the role of general counsel for several companies of varying sizes. He represented companies in industries including logistics, hospitality, and health

While still practicing law) Bradley started a trucking and logistics firm in 2015. Originally designed to be a side business, the company grew rapidly. In late 2016, he placed his full attention on the growing business. By 2017, the company substantially increased its number of asset units and launched a full-service brokerage division and continued to grow.

By late 2018, Lum was drawn to helping more businesses navigate the challenges faced by organizations in varying stages of growth, left the company and opened a strategic consulting firm, helping clients navigate operational and financial challenges.

In September of 2019, he was asked to take on the responsibility as the CEO of (what was then named Mississippi Prison Industries) MagCor Industries. In his first two years, the company completely changed its trajectory as Lum implemented a plan designed to produce short term optimal outcomes while steering the financial outlook in a positive direction - leading to his current position.

Bradley and his wife, Celeste, have two daughters (Annie and Poppy), and two sons (Watson and John Parks). They reside in Jackson.

The Division of Workforce Development plays an integral part in the operations of the state's correctional facilities services designed to improve the incarcerated resident and their chances of success upon release.

The office of Deputy Commissioner for Workforce Development was created by the Mississippi Legislature during the 2022 session and established in House Bill 1052.

The Deputy Commissioner for Workforce Development shall serve as the Chief Executive Officer of Prison Industries and Director of Prison Agricultural Enterprises.

The Deputy Commissioner shall work in collaboration with the Executive Director of the Office of Workforce Development to implement workforce development programs within the corrections system which align with the strategic plan for an integrated workforce development system for the state, as described in Section 37-153-7.

The Deputy Commissioner shall be a person with extensive experience in development of economic, human and physical resources, with an emphasis in the corrections or re-entry environments preferred.

The Deputy Commissioner shall have at least a bachelor's degree from a state-accredited institution and no less than eight years of professional experience related to workforce development.

#### The Deputy Commissioner, with the assistance from the Office of Workforce Development, shall:

- (i) Inventory and measure the effectiveness of current workforce development programs in the state corrections system, with the goal of eliminating any programs which do not result in desired outcomes, including, but not limited to, an increase in employment in reentering offenders, a better environment within correctional facilities in the state, or a reduction in recidivism:
- (ii) Partner with educational institutions to provide additional opportunities in workforce development programs for offenders leading to high-wage, high-skill jobs upon reentry;
- (iii) Provide information, as appropriate, to offenders on workforce development programs available within the corrections system;
- (iv) Work with industry to identify barriers which inhibit offender reentry and employment and evaluate the responsiveness of the corrections system and other support entities to the needs of industry;
- (v) Develop short- and long-term goals for the state related to workforce development and re-entry offender employment within the corrections system, and;
- (vi) Perform a comprehensive review of workforce development in the corrections system, including the amount expended on programs supported by state or federal money and their outcomes.

# Statistical Data

# Deputy Administrator Technology



**Audrey McAfee** 



Audrey McAfee has more than 30 years of experience as an information technology professional and correctional business analyst. She was appointed Deputy Administrator in 2017. She has directed management of the information systems since 2002.

She supervised Inmate Treatment & Programs and Records before those duties were transferred to a new deputy commissioner. She has served in several other positions, including as director of policy and planning from 2001 to 2002; lead programmer analyst from 1989 to 2001; research statistician from 1988 to 1989; and accounting clerk from 1986 to 1988.

In her role as Chief Information Officer, McAfee provides timely analyses and makes recommendations to meet legislative changes and to implement new or modified programs. Essentially, she translates requirements into action plans and provides the leadership necessary to ensure business needs are addressed efficiently and effectively. She is on the front line of prison operations in the state, and has played an instrumental role in criminal justice reform achieved under legislation enacted in 2014.

McAfee has a Master of Business Administration degree from Belhaven University and a Bachelor of Science degree in chemistry from Tougaloo College. Also, she has various certificates from the State of Mississippi IT Course Work. She is the agency representative on the Mississippi Wireless Communication Commission.

# POPULATION GENERAL CHARACTERISTICS

GENDER	MALE	FEMALE	TOTAL
<b>Custody Population</b>	17791	1497	19288
ISP,ERS,Medical Release	1150	295	1445
Total	18941	1792	20733

RACE	MALE	FEMALE	TOTAL	PERCENT
WHITE	6896	1094	7990	38.54%
BLACK	11764	674	12438	59.99%
HISPANIC	212	14	226	1.09%
OTHER	61	9	70	0.34%
UNKNOWN	8	1	9	0.04%
TOTAL	18941	1792	20733	100.00%

AGE	MALE	FEMALE	TOTAL	PERCENT
14	1	0	1	
15	4	0	4	0.02%
16	11	0	11	0.05%
17	21	0	21	0.10%
18 - 19	131	6	137	0.66%
20 - 29	3879	308	4187	20.19%
30 - 39	6042	704	6746	32.54%
40 - 49	4821	485	5306	25.59%
50 - 59	2648	214	2862	13.80%
60 - 69	1140	64	1204	5.81%
70 - 79	215	10	225	1.09%
80 +	24	1	25	0.12%
Unknown	4	0	4	0.02%
Total	18941	1792	20733	100.00%

# POPULATION PRIMARY OFFENSES

OFFENSE	MALE	FEMALE	TOTAL	PERCENT
DRUG	4044	594	4638	22.37%
NON-VIOLENT	3747	458	4205	20.28%
SEX	2795	63	2858	13.78%
VIOLENT	8345	675	9020	43.51%
UNAVAILABLE	10	2	12	0.06%
Total	18941	1792	20733	100.00%

#### Male

OFFENSE	Black	White	Hispanic	Other	Unknown	Total	Percent
DRUG	2252	1733	42	15	2	4044	21.35%
NON-VIOLENT	2111	1593	27	13	3	3747	19.78%
SEX	1305	1409	69	12	0	2795	14.76%
VIOLENT	6091	2157	73	21	3	8345	44.06%
UNAVAILABLE	5	4	1	0	0	10	0.05%
Total	11764	6896	212	61	8	18941	100.00%

#### Female

OFFENSE	Black	White	Hispanic	Other	Unknown	Total	Percent
DRUG	130	459	3	2	0	594	33.15%
NON-VIOLENT	186	264	5	3	0	458	25.56%
SEX	10	53	0	0	0	63	3.52%
VIOLENT	348	316	6	4	1	675	37.67%
UNAVAILABLE	0	2	0	0	0	2	0.11%
Total	674	1094	14	9	1	1792	100.00%

# POPULATION COUNTY OF CONVICTION

County	Offenders	Percent
ADAMS	182	0.88%
ALCORN	259	1.25%
AMITE	70	0.34%
ATTALA	150	0.72%
BENTON	31	0.15%
BOLIVAR	182	0.88%
CALHOUN	131	0.63%
CARROLL	58	0.28%
CHICKASAW	185	0.89%
CHOCTAW	33	0.16%
CLAIBORNE	47	0.23%
CLARKE	96	0.46%
CLAY	126	0.61%
СОАНОМА	181	0.87%
СОРІАН	144	0.69%
COVINGTON	106	0.51%
+ DESOTO	967	4.66%
+ FORREST	742	3.58%
FRANKLIN	46	0.22%
GEORGE	177	0.85%
GREENE	79	0.38%
GRENADA	160	0.77%
HANCOCK	344	1.66%
+ HARRISON	2017	9.73%
+ HINDS	1047	5.05%
HOLMES	112	0.54%
HUMPHREYS	56	0.27%
ISSAQUENA	4	0.02%
ITAWAMBA	175	0.84%
+ JACKSON	1007	4.86%
JASPER	74	0.36%
JEFF DAVIS	62	0.30%
JEFFERSON	26	0.13%
+ JONES	514	2.48%
KEMPER	41	0.20%
LAFAYETTE	288	1.39%
LAMAR	266	1.28%
+ LAUDERDALE	627	3.02%
LAWRENCE	58	0.28%
LEAKE	157	0.76%
+ LEE	696	3.36%
LEFLORE	206	0.99%

County	Offenders	Percent
LINCOLN	254	1.23%
LOWNDES	485	2.34%
+ MADISON	908	4.38%
MARION	319	1.54%
MARSHALL	195	0.94%
MONROE	199	0.96%
MONTGOMERY	62	0.30%
NESHOBA	209	1.01%
NEWTON	117	0.56%
NOXUBEE	43	0.21%
OKTIBBEHA	287	1.38%
OUT-OF-STATE	5	0.02%
PANOLA	313	1.51%
PEARL RIVER	370	1.78%
PERRY	81	0.39%
PIKE	336	1.62%
PONTOTOC	192	0.93%
PRENTISS	254	1.23%
QUITMAN	40	0.19%
+ RANKIN	1025	4.94%
SCOTT	245	1.18%
SHARKEY	27	0.13%
SIMPSON	158	0.76%
SMITH	62	0.30%
STONE	121	0.58%
SUNFLOWER	79	0.38%
TALLAHATCHIE	87	0.42%
TATE	224	1.08%
TIPPAH	107	0.52%
TISHOMINGO	112	0.54%
TUNICA	82	0.40%
UNION	193	0.93%
WALTHALL	108	0.52%
WARREN	399	1.92%
WASHINGTON	378	1.82%
WAYNE	162	0.78%
WEBSTER	59	0.28%
WILKINSON	45	0.22%
WINSTON	118 0.57	
YALOBUSHA	119	0.57%
YAZOO	153	0.74%
UNAVAILABLE	72	0.35%
Total	20733	100.00%

(+ Indicates the top 10 counties with highest convictions)

# POPULATION END OF THE MONTH POPULATION BY FACILITY

Facility	Jul ('22)	Aug	Sep	Oct
Mississippi State Penitentiary	2,202	2,248	2,305	2,343
Central Mississippi Correctional Facility	3,600	3,612	3,609	3,605
Marshall County Correctional Facility	694	715	899	893
Walnut Grove County Correctional Facility	153	157	175	199
Youthful Offender Unit	21	25	25	33
South Mississippi Correctional Institution	2,273	2,270	2,262	2,235
County Jails	1,749	2,042	2,149	2,316
Community Work Centers	512	541	565	492
County/Regional Facilities	4,481	4,509	4,493	4,501
Private Prisons	2,285	2,271	2,279	2,275
Restitution Centers	27	29	30	27
Transitional Housing	9	0	10	12
Total	18,006	18,419	18,801	18,931

Facility	Nov	Dec	Jan ('23)	Feb
Mississippi State Penitentiary	2,428	2,454	2,454	2,431
Central Mississippi Correctional Facility	3,646	3,495	3,468	3,672
Marshall County Correctional Facility	893	885	885	863
Walnut Grove County Correctional Facility	209	231	232	226
CMCF Work Release	27	25	28	27
Youthful Offender Unit	30	27	26	26
South Mississippi Correctional Institution	2,411	2,553	2,610	2,601
Delta County Correctional Facility	1	273	265	273
County Jails	2,069	1,975	2,116	2,156
Community Work Centers	536	479	488	474
County/Regional Facilities	4,521	4,503	4,492	4,455
Private Prisons	2,257	2,247	2,196	2,236
Restitution Centers	0	0	0	2
Transitional Housing	14	7	7	6
Total	19,041	19,154	19,267	19,448

POPULATION END OF THE MONTH POPULATION BY FACILITY

Facility	Mar	Apr	May	Jun
Mississippi State Penitentiary	2,418	2,396	2,429	2,429
Central Mississippi Correctional Facility	3,558	2,889	2,888	2,774
Magnolia Women Complex	1	785	822	823
Marshall County Correctional Facility	880	893	897	898
Walnut Grove County Correctional Facility	350	389	394	405
CMCF Work Release	26	28	29	26
Youthful Offender Unit	29	31	33	37
South Mississippi Correctional Institution	2,604	2,644	2,692	2,779
Delta County Correctional Facility	340	389	363	348
County Jails	2,073	1,739	1,621	1,550
Community Work Centers	499	493	576	559
County/Regional Facilities	4,220	4,529	4,458	4,532
Private Prisons	2,216	2,196	2,224	2,218
Restitution Centers	4	7	7	10
Transitional Housing	0	3	8	12
Total	19,217	19,411	19,441	19,400

# POPULATION SECURITY CLASSIFICATION OF OFFENDERS

Note: Unclassified Data includes persons on community inmate status such as House Arrest

Classification	Male and Female	Percent
MEDIUM	11104	53.56%
MINIMUM COMMUNITY	1474	7.11%
MINIMUM NON COMMUNITY	4811	23.20%
UNCLASSIFIED	1562	7.53%
CLOSE	1746	8.42%
DR	36	0.17%
Total	20733	100.00%

#### Male

Male						
Classification	Black	White	Hispanic	Other	Unknown	Total
MEDIUM	6576	3694	138	26	4	10438
MINIMUM COMMUNITY	618	543	9	10	0	1180
MINIMUM NON COMMUNITY	2497	1762	39	15	1	4314
UNCLASSIFIED	708	555	11	5	3	1282
CLOSE	1343	331	14	4	0	1692
DR	22	11	1	1	0	35
Total	10399	6554	197	56	8	18941

#### Female

· •········						
Classification	Black	White	Hispanic	Other	Unknown	Total
MEDIUM	284	369	9	3	1	666
MINIMUM COMMUNITY	67	224	1	2	0	294
MINIMUM NON COMMUNITY	168	323	3	3	0	497
UNCLASSIFIED	110	168	1	1	0	280
CLOSE	45	9	0	0	0	54
DR	0	1	0	0	0	1
Total	629	1084	14	9	1	1792

#### **Male Classification**

Classification	Male Classification	Percent		
MEDIUM	10438	55.11%		
MINIMUM COMMUNITY	1180	6.23%		
MINIMUM NON COMMUNITY	4314	22.78%		
UNCLASSIFIED	1282	6.77%		
CLOSE	1692	8.93%		
DR	35	0.18%		
Total	18941	100.00%		

#### **Female Classification**

Classification	Female Classification	Percent
MEDIUM	666	37.17%
MINIMUM COMMUNITY	294	16.41%
MINIMUM NON COMMUNITY	497	27.73%
UNCLASSIFIED	280	15.63%
CLOSE	54	3.01%
DR	1	0.06%
Total	1792	100.00%

# POUPLATION SENTENCE LENGTH

Sentence Length	Male and Female	Percent
Less than 1 year	219	1.06%
1-2 years	1049	5.06%
3-5 years	4041	19.49%
6-10 years	4603	22.20%
11-20 years	5138	24.78%
21-30 years	2215	10.68%
Greater than 30 Years	1356	6.54%
Life	2076	10.01%
Death	36	0.17%
Total	20733	100.00%

#### MALE

Male	Black	White	Hispanic	Other	Unknown	Total	Percent
Less than 1 year	58	96	2	3	0	159	0.84%
1-2 years	490	365	12	4	1	872	4.60%
3-5 years	1940	1486	42	10	2	3480	18.37%
6-10 years	2446	1701	51	12	5	4215	22.25%
11-20 years	2998	1727	61	20	0	4806	25.37%
21-30 years	1402	674	18	4	0	2098	11.08%
Greater than 30 Years	966	333	9	3	0	1311	6.92%
Life	1442	503	16	4	0	1965	10.37%
Death	22	11	1	1	0	35	0.18%
Total	11764	6896	212	61	8	18941	100.00%

#### **FEMALE**

Female	Black	White	Hispanic	Other	Unknown	Total	Percent
Less than 1 year	12	47	1	0	0	60	3.35%
1-2 years	65	109	2	1	0	177	9.88%
3-5 years	193	363	1	4	0	561	31.31%
6-10 years	118	263	5	2	1	389	21.71%
11-20 years	145	184	2	1	0	332	18.53%
21-30 years	56	59	1	0	0	116	6.47%
Greater than 30 Years	21	23	1	0	0	45	2.51%
Life	64	45	1	1	0	111	6.19%
Death	0	1	0	0	0	1	0.06%
Total	674	1094	14	9	1	1792	100.00%

# POPULATION MEDICAL CLASS

#### Male

Male	Black	White	Hispanic	Other	Unknown	Total	Percent
Unclassified	380	327	11	1	4	723	3.82%
Medical 1	7638	4310	153	49	3	12153	64.16%
Medical 2	2871	1622	40	9	1	4543	23.99%
Medical 3	642	450	7	0	0	1099	5.80%
Medical 4	202	159	1	2	0	364	1.92%
Medical 5	31	28	0	0	0	59	0.31%
Total	11764	6896	212	61	8	18941	100.00%

#### Female

Male	Black	White	Hispanic	Other	Unknown	Total	Percent
Unclassified	102	133	0	1	1	237	13.23%
Medical 1	348	605	11	4	0	968	54.02%
Medical 2	189	299	3	4	0	495	27.62%
Medical 3	29	43	0	0	0	72	4.02%
Medical 4	3	12	0	0	0	15	0.84%
Medical 5	3	2	0	0	0	5	0.28%
Total	674	1094	14	9	1	1792	100.00%

# Admissions



# ADMISSIONS GENERAL CHARACTERISTICS

#### Gender

MALE	FEMALE	TOTAL
6,396	929	7,325

#### Race

RACE	MALE	FEMALE	TOTAL	PERCENT
White	2,619	646	3,265	44.57%
Black	3,685	277	3,962	54.09%
Hispanic	68	3	71	0.97%
Other	24	3	27	0.37%
TOTAL	6,396	929	7,325	100.00%

#### Age

AGE	MALE	FEMALE	TOTAL	PERCENT
14	1	0	1	0.01%
15	7	0	7	0.10%
16	14	0	14	0.19%
17	23	1	24	0.33%
18 - 19	111	3	114	1.56%
20 - 29	1,708	190	1,898	25.91%
30 - 39	2,244	397	2,641	36.05%
40 - 49	1,436	242	1,678	22.91%
50 - 59	648	83	731	9.98%
60 - 69	184	12	196	2.68%
70 - 79	17	1	18	0.25%
80+	3	0	3	0.04%
unknown	0	0	0	0.00%
Total	6,393	929	7,325	100.00%

### **Primary Offense**

Offense	Male	Female	Total	Percent
DRUG	2,100	420	2,520	34.40%
NON-VIOLENT	2,227	326	2,553	34.85%
SEX	409	9	418	5.71%
VIOLENT	1,660	174	1,834	25.04%
Total	6,396	929	7,325	100.00%

### Length of Sentence (Life sentences are calculated as 50 years)

Offense	Average Sentence Length in Years
DRUG	8
NON-VIOLENT	5
SEX	12
VIOLENT	14

### Age at Sentence

Offense	Average Age at Time of Sentence
DRUG	37
NON-VIOLENT	36
SEX	37
VIOLENT	31

73

### **2023 ▶ MDOC Annual Report**

### ADMISSIONS ENTRY TYPE

Entry Type	Jul	Aug	Sep	Oct	Nov	Dec	Jan
NEW PRISONER	208	348	384	326	228	223	284
RETURN HOUSE ARREST	17	13	18	20	5	14	10
PROBATION REVOKED	111	162	155	115	146	106	103
Returned TO PAROLE SUPERVISION	184	223	180	166	128	139	134
RETURN ERS	3	6	5	2	4	2	1
OTHER	3	3	3	4	2	2	1
Total	526	755	745	633	513	486	533

Entry Type	Feb	Mar	April	May	June	Total	Percent
NEW PRISONER	327	405	274	349	364	3,720	50.78%
RETURN HOUSE ARREST	16	25	11	17	23	189	2.58%
PROBATION REVOKED	131	142	117	161	141	1,590	21.71%
RETURNED TO PAROLE SUPERVISION	131	132	112	136	94	1,759	24.01%
RETURN ERS	8	4	2	3	4	44	0.60%
OTHER	2	1		1	1	23	0.31%
Total	615	709	516	667	627	7,325	100.00%

### ADMISSIONS COUNTY OF CONVICTION

COUNTY	Offenders	Percent
ADAMS	58	0.79%
ALCORN	90	1.23%
AMITE	21	0.29%
ATTALA	34	0.46%
BENTON	11	0.15%
BOLIVAR	42	0.57%
CALHOUN	42	0.57%
CARROLL	11	0.15%
CHICKASAW	93	1.27%
CHOCTAW	15	0.20%
CLAIBORNE	7	0.10%
CLARKE	35	0.48%
CLAY	43	0.59%
СОАНОМА	27	0.37%
COPIAH	39	0.53%
COVINGTON	47	0.64%
+ DESOTO	424	5.79%
+ FORREST	252	3.44%
FRANKLIN	10	0.14%
GEORGE	82	1.12%
GREENE	37	0.51%
GRENADA	44	0.60%
HANCOCK	137	1.87%
+ HARRISON	781	10.66%
+ HINDS	280	3.82%
HOLMES	16	0.22%
HUMPHREYS	6	0.08%
ITAWAMBA	76	1.04%
+ JACKSON	458	6.25%
JASPER	21	0.29%
JEFF DAVIS	22	0.30%
JEFFERSON	3	0.04%
+ JONES	220	3.00%
KEMPER	5	0.07%
LAFAYETTE	92	1.26%
LAMAR	100	1.37%
+ LAUDERDALE	213	2.91%
LAWRENCE	19	0.26%
LEAKE	61	0.83%
+ LEE	256	3.49%
LEFLORE	45	0.61%
LINCOLN	92	1.26%
LOWNDES	160	2.18%

COUNTY	Offenders	Percent
+ MADISON	285	3.89%
MARION	130	1.77%
MARSHALL	54	0.74%
MONROE	77	1.05%
MONTGOMERY	12	0.16%
NESHOBA	83	1.13%
NEWTON	43	0.59%
NOXUBEE	17	0.23%
OKTIBBEHA	61	0.83%
OUT-OF-STATE	5	0.07%
PANOLA	81	1.11%
PEARL RIVER	141	1.92%
PERRY	29	0.40%
PIKE	132	1.80%
PONTOTOC	77	1.05%
PRENTISS	116	1.58%
QUITMAN	6	0.08%
+ RANKIN	351	4.79%
SCOTT	83	1.13%
SHARKEY	2	0.03%
SIMPSON	77	1.05%
SMITH	35	0.48%
STONE	65	0.89%
SUNFLOWER	31	0.42%
TALLAHATCHIE	31	0.42%
TATE	66	0.90%
TIPPAH	34	0.46%
TISHOMINGO	66	0.90%
TUNICA	22	0.30%
UNION	80	1.09%
WALTHALL	52	0.71%
WARREN	147	2.01%
WASHINGTON	92	1.26%
WAYNE	50 0.68%	
WEBSTER	18	0.25%
WILKINSON	13	0.18%
WINSTON	29	0.40%
YALOBUSHA	36	0.49%
YAZOO	54	0.74%
NOT AVAILABLE	15	0.20%
TOTAL	7,325	100.00%

(+ indicates the top 10 counties with highest admissions)

### ADMISSIONS DRUG OFFENDERS

### General Characteristics Gender

Male	Female	Total
2,100	420	2,520

#### Race

Race	Male	Female	Total	Percent
White	1,007	346	1,353	53.69%
Black	1,071	72	1,143	45.36%
Hispanic	16	2	18	0.71%
Other	4	0	4	0.16%
Unknown	2	0	2	0.08%
Total	2,100	420	2,520	100.00%

#### Age

Age	Male	Female	Total	Percent
18 -19	0	1	1	0.04%
20 - 29	338	61	399	15.83%
30 - 39	819	181	1,000	39.68%
40 - 49	657	134	791	31.39%
50 - 59	229	37	266	10.56%
60 - 69	53	6	59	2.34%
70 - 79	4	0	4	0.16%
Total	2,100	420	2,520	100.00%

#### Offense

Offense	Male	Female	Total	Percent
Drug Intent	404	54	458	18.17%
Possession of Drugs	1203	293	1496	59.37%
Sale of Drugs	493	73	566	22.46%
Total	2,100	420	2,520	100.00%

### **Length of Sentence**

Offense	Average Sentence Length in Years
Drug Intent	10.2
Possession of Drugs	5.7
Sale of Drugs	10.7

### Age at Sentence

Offense	Average Age at Time of Sentence
Drug Intent	36
Possession of Drugs	38
Sale of Drugs	38

### **Primary Offenses**

Offense	Male	Female	Total	Percent
Drug Intent	404	54	458	18.17%
Possession of Drugs	1,203	293	1,496	59.37%
Sale of Drugs	493	73	566	22.46%
Total	2,100	420	2,520	100.00%

### Male

Offense	Black	White	Hispanic	Other	Unknown	Total
Drug Intent	230	166	5	2	1	404
Possession of Drugs	522	672	7	2	0	1,203
Sale of Drugs	319	169	4	0	1	493
Total	1,071	1,007	16	4	2	2,100

### Female

Offense	Black	White	Hispanic	Other	Total
Drug Intent	10	44	0	0	54
Possession of Drugs	48	244	1	0	293
Sale of Drugs	14	58	1	0	73
Total	72	346	2	0	420

# ADMISSIONS DRUG OFFENDERS COUNTY OF CONVICTION

COUNTY	Offenders	Percent
ADAMS	16	0.63%
ALCORN	24	0.95%
AMITE	3	0.12%
ATTALA	9	0.36%
BENTON	1	0.04%
BOLIVAR	2	0.08%
CALHOUN	10	0.40%
CARROLL	3	0.12%
CHICKASAW	48	1.90%
CHOCTAW	3	0.12%
CLAIBORNE	1	0.04%
CLARKE	16	0.63%
CLAY	19	0.75%
СОАНОМА	3	0.12%
СОРІАН	8	0.32%
COVINGTON	15	0.60%
+ DESOTO	102	4.05%
+ FORREST	81	3.21%
FRANKLIN	2	0.08%
GEORGE	38	1.51%
GREENE	12	0.48%
GRENADA	5	0.20%
HANCOCK	59	2.34%
+ HARRISON	329	13.06%
HINDS	23	0.91%
HOLMES	2	0.08%
ITAWAMBA	41	1.63%
+ JACKSON	198	7.86%
JASPER	9	0.36%
JEFF DAVIS	7	0.28%
JEFFERSON	1	0.04%
+ JONES	78	3.10%
KEMPER	2	0.08%
LAFAYETTE	32	1.27%
LAMAR	34	1.35%
+ LAUDERDALE	76	3.02%
LAWRENCE	7	0.28%
LEAKE	24	0.95%
+ LEE	103	4.09%
LEFLORE	11	0.44%
LINCOLN	33	1.31%
LOWNDES	51	2.02%
+ MADISON	72	2.86%

COUNTY	Offenders	Percent
MARION	59	2.34%
MARSHALL	13	0.52%
MONROE	37	1.47%
MONTGOMERY	3	0.12%
NESHOBA	34	1.35%
NEWTON	20	0.79%
NOXUBEE	1	0.04%
OKTIBBEHA	12	0.48%
PANOLA	29	1.15%
+ PEARL RIVER	66	2.62%
PERRY	11	0.44%
PIKE	55	2.18%
PONTOTOC	31	1.23%
PRENTISS	55	2.18%
+ RANKIN	135	5.36%
SCOTT	29	1.15%
SHARKEY	1	0.04%
SIMPSON	31	1.23%
SMITH	13	0.52%
STONE	31	1.23%
SUNFLOWER	3	0.12%
TALLAHATCHIE	7	0.28%
TATE	17	0.67%
TIPPAH	12	0.48%
TISHOMINGO	26	1.03%
TUNICA	4	0.16%
UNION	35	1.39%
WALTHALL	16	0.63%
WARREN	40	1.59%
WASHINGTON	12	0.48%
WAYNE	30	1.19%
WEBSTER	13	0.52%
WINSTON	3	0.12%
YALOBUSHA	13	0.52%
YAZOO	5	0.20%
NOT AVAILABLE	5	0.20%
TOTAL	2,520	100.00%

(+ indicates the top 10 counties with highest admissions)

### ADMISSIONS SEX OFFENDERS

### **General Characteristics**

### Gender

Male	Female	Total
409	9	418

#### Race

Race	Male	Female	Total	Percent
White	202	7	209	50.00%
Black	191	2	193	46.17%
Hispanic	14	0	14	3.35%
Other	2	0	2	0.48%
Total	409	9	418	100.00%

### Age

Age	Male	Female	Total	Percent
16	1	0	1	0.2%
17	2	0	2	0.5%
18-19	7	0	7	1.67%
20-29	138	2	140	33.49%
30-39	111	3	114	27.27%
40-49	71	2	73	17.46%
50-59	49	2	51	12.20%
60-69	24	0	24	5.74%
70-79	4	0	4	0.96%
80+	2	0	2	0.48%
Total	409	9	418	100.00%

### **2023 ▶ MDOC Annual Report**

#### Offense

OFFENSE	Male	Female	Total	Percent
CHILD MOLESTATION	6	0	6	1.44%
CHILD PORNOGRAPHY	6	0	6	1.44%
ENTICE CHILD FOR INDECENT PURPOSES	22	0	22	5.26%
EXPLOITATION/CHILD	67	1	68	16.27%
FONDLING	25	1	26	6.22%
FONDLING A CHILD	4	0	4	0.96%
FORCIBLE SEXUAL INTERCOURSE	1	0	1	0.24%
GRATIFICATION/LUST	24	0	24	5.74%
KIDNAP MINOR	6	2	8	1.91%
RAPE	10	0	10	2.39%
SEXUAL BATTERY	139	4	143	34.21%
STATUTORY RAPE	41	0	41	9.81%
UNLAWFUL TOUCHING/CHILD	48	0	48	11.48%
VIDEO VOYEURISM-PHOTOGRAPHING OR FILMING	5	0	5	1.20%
VOYEURISM	1	0	1	0.24%
HUMAN TRAFFICKING	2	0	2	0.48%
SEXUAL ABUSE - VULNERABLE ADULT	1	1	2	0.48%
CAPITAL RAPE	1	0	1	0.24%
TOTAL	407	9	418	100.00%

### Length of Sentence

OFFENSE	Average Sentence Length in Years
CHILD MOLESTATION	7.7
CHILD PORNOGRAPHY	10.5
ENTICE CHILD FOR INDECENT PURPOSES	5.1
EXPLOITATION/CHILD	12.1
FONDLING	8.7
FONDLING A CHILD	7.0
FORCIBLE SEXUAL INTERCOURSE	10.0
GRATIFICATION/LUST	7.9
KIDNAP MINOR	15.4
RAPE	34.3
SEXUAL BATTERY	14.2
STATUTORY RAPE	8.0
UNLAWFUL TOUCHING/CHILD	8.2
VIDEO VOYEURISM-PHOTOGRAPHING OR FILMING	9.8
VOYEURISM	2.0
HUMAN TRAFFICKING	6.0
SEXUAL ABUSE - VULNERABLE ADULT	21.0
CAPITAL RAPE	2.0

### ADMISSIONS SEX OFFENDERS Age at Sentence

OFFENSE	Average Age at Time of Sentence
CHILD MOLESTATION	41
CHILD PORNOGRAPHY	33
ENTICE CHILD FOR INDECENT PURPOSES	30
EXPLOITATION/CHILD	35
FONDLING	41
FONDLING A CHILD	37
FORCIBLE SEXUAL INTERCOURSE	48
GRATIFICATION/LUST	36
KIDNAP MINOR	45
RAPE	34
SEXUAL BATTERY	37
STATUTORY RAPE	31
UNLAWFUL TOUCHING/CHILD	42
VIDEO VOYEURISM-PHOTOGRAPHING OR FILMING	43
VOYEURISM	47
HUMAN TRAFFICKING	44
SEXUAL ABUSE - VULNERABLE ADULT	35
CAPITAL RAPE	56

### **Sex Offenders**

### **Primary Offenses**

Male

OFFENSE	Black	White	Hispanic	Other	Total
CHILD MOLESTATION	4	2	0	0	6
CHILD PORNOGRAPHY	1	5	0	0	6
ENTICE CHILD FOR INDECENT PURPOSES	11	11	0	0	22
EXPLOITATION/CHILD	28	36	2	1	67
FONDLING	7	17	1	0	25
FONDLING A CHILD	0	4	0	0	4
FORCIBLE SEXUAL INTERCOURSE	1	0	0	0	1
GRATIFICATION/LUST	13	10	1	0	24
KIDNAP MINOR	3	3	0	0	6
RAPE	7	3	0	0	10
SEXUAL BATTERY	75	60	3	1	139
STATUTORY RAPE	23	17	1	0	41
UNLAWFUL TOUCHING/CHILD	13	30	5	0	48
VIDEO VOYEURISM-PHOTOGRAPHING OR FILMING	1	3	1	0	5
VOYEURISM	1	0	0	0	1
HUMAN TRAFFICKING	1	1	0	0	2
SEXUAL ABUSE - VULNERABLE ADULT	1	0	0	0	1
CAPITAL RAPE	1	0	0	0	1
Total	189	202	14	2	409

Female

OFFENSE	Black	White	Hispanic	Other	Total
EXPLOITATION/CHILD	0	1	0	0	1
FONDLING	0	1	0	0	1
KIDNAP MINOR	0	2	0	0	2
SEXUAL BATTERY	2	2	0	0	4
SEXUAL ABUSE - VULNERABLE ADULT	0	1	0	0	1
TOTAL	2	6	0	0	9

#### ADMISSIONS SEX OFFENDERS COUNTY OF CONVICTION

County	Offenders	Percent
ADAMS	4	0.96%
ALCORN	6	1.44%
AMITE	3	0.72%
BENTON	1	0.24%
BOLIVAR	3	0.72%
CALHOUN	3	0.72%
CARROLL	1	0.24%
CHICKASAW	3	0.72%
CHOCTAW	1	0.24%
CLARKE	1	0.24%
СОАНОМА	2	0.48%
COPIAH	3	0.72%
COVINGTON	3	0.72%
+ DESOTO	76	18.18%
+ FORREST	16	3.83%
FRANKLIN	1	0.24%
GEORGE	4	0.96%
GRENADA	5	1.20%
HANCOCK	4	0.96%
+ HARRISON	27	6.46%
+ HINDS	17	4.07%
HOLMES	1	0.24%
HUMPHREYS	2	0.48%
ITAWAMBA	4	0.96%
+ JACKSON	15	3.59%
JEFF DAVIS	1	0.24%
JONES	2	0.48%
+ LAFAYETTE	12	2.87%
LAMAR	7	1.67%
LAUDERDALE	8	1.91%
LEAKE	6	1.44%
+ LEE	10	2.39%
LEFLORE	1	0.24%
LINCOLN	5	1.20%

County	Offenders	Percent
LOWNDES	5	1.20%
+ MADISON	15	3.59%
+ MARION	9	2.15%
MARSHALL	4	0.96%
MONROE	7	1.67%
MONTGOMERY	1	0.24%
NEWTON	2	0.48%
OKTIBBEHA	2	0.48%
PANOLA	3	0.72%
PEARL RIVER	5	1.20%
PERRY	1	0.24%
PIKE	6	1.44%
PONTOTOC	4	0.96%
PRENTISS	5	1.20%
+ RANKIN	32	7.66%
SCOTT	5	1.20%
SIMPSON	3	0.72%
SMITH	4	0.96%
STONE	4	0.96%
SUNFLOWER	4	0.96%
TATE	5	1.20%
TIPPAH	2	0.48%
TISHOMINGO	6	1.44%
UNION	6	1.44%
WALTHALL	1	0.24%
WARREN	4	0.96%
WASHINGTON	3	0.72%
WILKINSON	1	0.24%
YALOBUSHA	3	0.72%
YAZOO	6	1.44%
NOT AVAILABLE	2	0.48%
TOTAL	418	100.00%

<sup>(+</sup> Indicates the top 10 counties with highest convictions)

### ADMISSIONS OFFENDERS AGE 50 AND OVER

#### **General Characteristics**

### Gender

Male	Female	Total
852	96	948

#### Race

Race	Male	Female	Total	Percent
White	422	64	486	51.27%
Black	423	31	454	47.89%
Hispanic	4	0	4	0.42%
Other	3	0	3	0.32%
Unknown	0	1	1	0.11%
Total	852	96	948	100.00%

### Age

Age	Male	Female	Total	Percent
50-59	648	83	731	77.11%
60-69	184	12	196	20.68%
70-79	17	1	18	1.90%
80+	3	0	3	0.32%
Unknown	0	0	0	0.00%
Total	852	96	948	100.00%

### **Primary Offenses**

Offense	Male	Female	Total	Percent
DRUG	286	43	329	34.70%
NON-VIOLENT	346	39	385	40.61%
SEX	79	2	81	8.54%
VIOLENT	141	12	153	16.14%
Total	852	96	948	100.00%

### Length of Sentence

Offense	Average Sentence Length in Years
DRUG	7
NON-VIOLENT	5
SEX	13
VIOLENT	17

### Age at Sentence

Offense	Average Age at Time of Sentence
DRUG	54
NON-VIOLENT	55
SEX	57
VIOLENT	51

85

# ADMISSIONS OFFENDERS AGE 50 AND OVER

#### Male

Offense	Black	White	Hispanic	Other	Total
DRUG	123	162	1	0	286
NON-VIOLENT	186	158	0	2	346
SEX	27	48	3	1	79
VIOLENT	87	54	0	0	141
Total	423	422	4	3	852

#### Female

Offense	Black	White	Hispanic	Other	Total
DRUG	11	32	0	0	43
NON-VIOLENT	13	25	1	0	39
SEX	1	1	0	0	2
VIOLENT	6	6	0	0	12
Total	31	64	1	0	96

### **Length of Sentence**

Offense	Average Sentence Length in Years
DRUG	7
NON-VIOLENT	5
SEX	13
VIOLENT	17

### Age at Sentence

Offense	Average Age at Time of Sentence
DRUG	54
NON-VIOLENT	55
SEX	57
VIOLENT	51

## ADMISSIONS OFFENDERS AGE 50 AND OVER COUNTY OF CONVICTION

ALCORN       13       1.37%         AMITE       3       0.32%         ATTALA       2       0.21%         BENTON       1       0.11%         BOLIVAR       6       0.63%         CALHOUN       10       1.05%         CHICKASAW       14       1.48%         CHOCTAW       4       0.42%         CLAY       6       0.63%         COAHOMA       2       0.21%         COPIAH       4       0.42%         COVINGTON       8       0.84%         + DESOTO       48       5.06%         + FORREST       26       2.74%         FRANKLIN       1       0.11%         GEORGE       9       0.95%         GREENE       5       0.53%         GRENADA       6       0.63%         HANCOCK       16       1.69%         + HARRISON       97       10.23%         + HINDS       29       3.06%         HOLMES       3       0.32%         ITAWAMBA       16       1.69%         + JACKSON       80       8.44%         JASPER       4       0.42%         JEF	County	Offenders	Percent
ATTALA   2	ALCORN	13	1.37%
BENTON         1         0.11%           BOLIVAR         6         0.63%           CALHOUN         10         1.05%           CHICKASAW         14         1.48%           CHOCTAW         4         0.42%           CLAY         6         0.63%           COAHOMA         2         0.21%           COPIAH         4         0.42%           COVINGTON         8         0.84%           + DESOTO         48         5.06%           + FORREST         26         2.74%           FRANKLIN         1         0.11%           GEORGE         9         0.95%           GREENE         5         0.53%           GRENADA         6         0.63%           HANCOCK         16         1.69%           + HARRISON         97         10.23%           + HINDS         29         3.06%           HOLMES         3         0.32%           ITAWAMBA         16         1.69%           + JACKSON         80         8.44%           JASPER         4         0.42%           JEFF DAVIS         4         0.42%           JEFFERSON	AMITE	3	0.32%
BOLIVAR         6         0.63%           CALHOUN         10         1.05%           CHICKASAW         14         1.48%           CHOCTAW         4         0.42%           CLARKE         3         0.32%           CLAY         6         0.63%           COAHOMA         2         0.21%           COPIAH         4         0.42%           COVINGTON         8         0.84%           + DESOTO         48         5.06%           + FORREST         26         2.74%           FRANKLIN         1         0.11%           GEORGE         9         0.95%           GREENE         5         0.53%           GRENADA         6         0.63%           HANCOCK         16         1.69%           + HARRISON         97         10.23%           + HINDS         29         3.06%           HOLMES         3         0.32%           ITAWAMBA         16         1.69%           + JACKSON         80         8.44%           JASPER         4         0.42%           JEFF DAVIS         4         0.42%           JEFFERSON	ATTALA	2	0.21%
CALHOUN         10         1.05%           CHICKASAW         14         1.48%           CHOCTAW         4         0.42%           CLARKE         3         0.32%           CLAY         6         0.63%           COAHOMA         2         0.21%           COPIAH         4         0.42%           COVINGTON         8         0.84%           + DESOTO         48         5.06%           + FORREST         26         2.74%           FRANKLIN         1         0.11%           GEORGE         9         0.95%           GREENE         5         0.53%           GRENADA         6         0.63%           HANCOCK         16         1.69%           + HARRISON         97         10.23%           + HINDS         29         3.06%           HOLMES         3         0.32%           ITAWAMBA         16         1.69%           + JACKSON         80         8.44%           JASPER         4         0.42%           JEFF DAVIS         4         0.42%           JEFFERSON         1         0.11%           + JONES	BENTON	1	0.11%
CHICKASAW         14         1.48%           CHOCTAW         4         0.42%           CLAY         6         0.63%           COAHOMA         2         0.21%           COPIAH         4         0.42%           COVINGTON         8         0.84%           + DESOTO         48         5.06%           + FORREST         26         2.74%           FRANKLIN         1         0.11%           GEORGE         9         0.95%           GREENE         5         0.53%           HANCOCK         16         1.69%           + HARRISON         97         10.23%           + HINDS         29         3.06%           HOLMES         3         0.32%           ITAWAMBA         16         1.69%           + JACKSON         80         8.44%           JASPER         4         0.42%           JEFFERSON         1         0.11%           + JONES         29         3.06%           KEMPER         1         0.11%           LAFAYETTE         5         0.53%           LAMAR         17         1.79%           + LAUDERDALE         <	BOLIVAR	6	0.63%
CHOCTAW         4         0.42%           CLARKE         3         0.32%           CLAY         6         0.63%           COAHOMA         2         0.21%           COPIAH         4         0.42%           COVINGTON         8         0.84%           + DESOTO         48         5.06%           + FORREST         26         2.74%           FRANKLIN         1         0.11%           GEORGE         9         0.95%           GREENE         5         0.53%           GRENADA         6         0.63%           HANCOCK         16         1.69%           + HARRISON         97         10.23%           + HINDS         29         3.06%           HOLMES         3         0.32%           ITAWAMBA         16         1.69%           + JACKSON         80         8.44%           JASPER         4         0.42%           JEFF DAVIS         4         0.42%           JEFFERSON         1         0.11%           + JONES         29         3.06%           KEMPER         1         0.53%           LAMAR         17 <th>CALHOUN</th> <th>10</th> <th>1.05%</th>	CALHOUN	10	1.05%
CLARKE         3         0.32%           CLAY         6         0.63%           COAHOMA         2         0.21%           COPIAH         4         0.42%           COVINGTON         8         0.84%           + DESOTO         48         5.06%           + FORREST         26         2.74%           FRANKLIN         1         0.11%           GEORGE         9         0.95%           GREENE         5         0.53%           GRENADA         6         0.63%           + HANCOCK         16         1.69%           + HINDS         29         3.06%           HOLMES         3         0.32%           ITAWAMBA         16         1.69%           + JACKSON         80         8.44%           JASPER         4         0.42%           JEFF DAVIS         4         0.42%           JEFFERSON         1         0.11%           + JONES         29         3.06%           KEMPER         1         0.11%           LAFAYETTE         5         0.53%           LAMAR         17         1.79%           + LAUDERDALE         2	CHICKASAW	14	1.48%
CLAY         6         0.63%           COAHOMA         2         0.21%           COPIAH         4         0.42%           COVINGTON         8         0.84%           + DESOTO         48         5.06%           + FORREST         26         2.74%           FRANKLIN         1         0.11%           GEORGE         9         0.95%           GREENE         5         0.53%           GRENADA         6         0.63%           HANCOCK         16         1.69%           + HARRISON         97         10.23%           + HINDS         29         3.06%           HOLMES         3         0.32%           ITAWAMBA         16         1.69%           + JACKSON         80         8.44%           JASPER         4         0.42%           JEFF DAVIS         4         0.42%           JEFFERSON         1         0.11%           + JONES         29         3.06%           KEMPER         1         0.11%           LAFAYETTE         5         0.53%           LAMAR         17         1.79%           + LAUDERDALE         <	CHOCTAW	4	0.42%
COAHOMA         2         0.21%           COPIAH         4         0.42%           COVINGTON         8         0.84%           + DESOTO         48         5.06%           + FORREST         26         2.74%           FRANKLIN         1         0.11%           GEORGE         9         0.95%           GREENE         5         0.53%           GRENADA         6         0.63%           HANCOCK         16         1.69%           + HINDS         29         3.06%           HOLMES         3         0.32%           ITAWAMBA         16         1.69%           + JACKSON         80         8.44%           JASPER         4         0.42%           JEFF DAVIS         4         0.42%           JEFFERSON         1         0.11%           + JONES         29         3.06%           KEMPER         1         0.11%           LAFAYETTE         5         0.53%           LAMAR         17         1.79%           + LAUDERDALE         29         3.06%	CLARKE	3	0.32%
COPIAH         4         0.42%           COVINGTON         8         0.84%           + DESOTO         48         5.06%           + FORREST         26         2.74%           FRANKLIN         1         0.11%           GEORGE         9         0.95%           GREENE         5         0.53%           GRENADA         6         0.63%           HANCOCK         16         1.69%           + HARRISON         97         10.23%           + HINDS         29         3.06%           HOLMES         3         0.32%           ITAWAMBA         16         1.69%           + JACKSON         80         8.44%           JASPER         4         0.42%           JEFF DAVIS         4         0.42%           JEFFERSON         1         0.11%           + JONES         29         3.06%           KEMPER         1         0.53%           LAMAR         17         1.79%           + LAUDERDALE         29         3.06%	CLAY	6	0.63%
COVINGTON         8         0.84%           + DESOTO         48         5.06%           + FORREST         26         2.74%           FRANKLIN         1         0.11%           GEORGE         9         0.95%           GREENE         5         0.53%           GRENADA         6         0.63%           HANCOCK         16         1.69%           + HARRISON         97         10.23%           + HINDS         29         3.06%           HOLMES         3         0.32%           ITAWAMBA         16         1.69%           + JACKSON         80         8.44%           JASPER         4         0.42%           JEFF DAVIS         4         0.42%           JEFFERSON         1         0.11%           + JONES         29         3.06%           KEMPER         1         0.11%           LAFAYETTE         5         0.53%           LAMAR         17         1.79%           + LAUDERDALE         29         3.06%	СОАНОМА	2	0.21%
+ DESOTO         48         5.06%           + FORREST         26         2.74%           FRANKLIN         1         0.11%           GEORGE         9         0.95%           GREENE         5         0.53%           GRENADA         6         0.63%           HANCOCK         16         1.69%           + HARRISON         97         10.23%           + HINDS         29         3.06%           HOLMES         3         0.32%           ITAWAMBA         16         1.69%           + JACKSON         80         8.44%           JASPER         4         0.42%           JEFF DAVIS         4         0.42%           JEFFERSON         1         0.11%           + JONES         29         3.06%           KEMPER         1         0.11%           LAFAYETTE         5         0.53%           LAMAR         17         1.79%           + LAUDERDALE         29         3.06%	СОРІАН	4	0.42%
+ FORREST         26         2.74%           FRANKLIN         1         0.11%           GEORGE         9         0.95%           GREENE         5         0.53%           GRENADA         6         0.63%           HANCOCK         16         1.69%           + HARRISON         97         10.23%           + HINDS         29         3.06%           HOLMES         3         0.32%           ITAWAMBA         16         1.69%           + JACKSON         80         8.44%           JASPER         4         0.42%           JEFF DAVIS         4         0.42%           JEFFERSON         1         0.11%           + JONES         29         3.06%           KEMPER         1         0.11%           LAFAYETTE         5         0.53%           LAMAR         17         1.79%           + LAUDERDALE         29         3.06%	COVINGTON	8	0.84%
FRANKLIN         1         0.11%           GEORGE         9         0.95%           GREENE         5         0.53%           GRENADA         6         0.63%           HANCOCK         16         1.69%           + HARRISON         97         10.23%           + HINDS         29         3.06%           HOLMES         3         0.32%           ITAWAMBA         16         1.69%           + JACKSON         80         8.44%           JASPER         4         0.42%           JEFF DAVIS         4         0.42%           JEFFERSON         1         0.11%           + JONES         29         3.06%           KEMPER         1         0.11%           LAFAYETTE         5         0.53%           LAMAR         17         1.79%           + LAUDERDALE         29         3.06%	+ DESOTO	48	5.06%
GEORGE         9         0.95%           GREENE         5         0.53%           GRENADA         6         0.63%           HANCOCK         16         1.69%           + HARRISON         97         10.23%           + HINDS         29         3.06%           HOLMES         3         0.32%           ITAWAMBA         16         1.69%           + JACKSON         80         8.44%           JASPER         4         0.42%           JEFF DAVIS         4         0.42%           JEFFERSON         1         0.11%           + JONES         29         3.06%           KEMPER         1         0.11%           LAFAYETTE         5         0.53%           LAMAR         17         1.79%           + LAUDERDALE         29         3.06%	+ FORREST	26	2.74%
GREENE         5         0.53%           GRENADA         6         0.63%           HANCOCK         16         1.69%           + HARRISON         97         10.23%           + HINDS         29         3.06%           HOLMES         3         0.32%           ITAWAMBA         16         1.69%           + JACKSON         80         8.44%           JASPER         4         0.42%           JEFF DAVIS         4         0.42%           JEFFERSON         1         0.11%           + JONES         29         3.06%           KEMPER         1         0.11%           LAFAYETTE         5         0.53%           LAMAR         17         1.79%           + LAUDERDALE         29         3.06%	FRANKLIN	1	0.11%
GRENADA         6         0.63%           HANCOCK         16         1.69%           + HARRISON         97         10.23%           + HINDS         29         3.06%           HOLMES         3         0.32%           ITAWAMBA         16         1.69%           + JACKSON         80         8.44%           JASPER         4         0.42%           JEFF DAVIS         4         0.42%           JEFFERSON         1         0.11%           + JONES         29         3.06%           KEMPER         1         0.11%           LAFAYETTE         5         0.53%           LAMAR         17         1.79%           + LAUDERDALE         29         3.06%	GEORGE	9	0.95%
HANCOCK       16       1.69%         + HARRISON       97       10.23%         + HINDS       29       3.06%         HOLMES       3       0.32%         ITAWAMBA       16       1.69%         + JACKSON       80       8.44%         JASPER       4       0.42%         JEFF DAVIS       4       0.42%         JEFFERSON       1       0.11%         + JONES       29       3.06%         KEMPER       1       0.11%         LAFAYETTE       5       0.53%         LAMAR       17       1.79%         + LAUDERDALE       29       3.06%	GREENE	5	0.53%
+ HARRISON       97       10.23%         + HINDS       29       3.06%         HOLMES       3       0.32%         ITAWAMBA       16       1.69%         + JACKSON       80       8.44%         JASPER       4       0.42%         JEFF DAVIS       4       0.42%         JEFFERSON       1       0.11%         + JONES       29       3.06%         KEMPER       1       0.11%         LAFAYETTE       5       0.53%         LAMAR       17       1.79%         + LAUDERDALE       29       3.06%	GRENADA	6	0.63%
+ HINDS     29     3.06%       HOLMES     3     0.32%       ITAWAMBA     16     1.69%       + JACKSON     80     8.44%       JASPER     4     0.42%       JEFF DAVIS     4     0.42%       JEFFERSON     1     0.11%       + JONES     29     3.06%       KEMPER     1     0.11%       LAFAYETTE     5     0.53%       LAMAR     17     1.79%       + LAUDERDALE     29     3.06%	HANCOCK	16	1.69%
HOLMES   3   0.32%     ITAWAMBA   16   1.69%     + JACKSON   80   8.44%     JASPER   4   0.42%     JEFF DAVIS   4   0.42%     JEFFERSON   1   0.11%     + JONES   29   3.06%     KEMPER   1   0.11%     LAFAYETTE   5   0.53%     LAMAR   17   1.79%     + LAUDERDALE   29   3.06%	+ HARRISON	97	10.23%
ITAWAMBA	+ HINDS	29	3.06%
+ JACKSON     80     8.44%       JASPER     4     0.42%       JEFF DAVIS     4     0.42%       JEFFERSON     1     0.11%       + JONES     29     3.06%       KEMPER     1     0.11%       LAFAYETTE     5     0.53%       LAMAR     17     1.79%       + LAUDERDALE     29     3.06%	HOLMES	3	0.32%
JASPER       4       0.42%         JEFF DAVIS       4       0.42%         JEFFERSON       1       0.11%         + JONES       29       3.06%         KEMPER       1       0.11%         LAFAYETTE       5       0.53%         LAMAR       17       1.79%         + LAUDERDALE       29       3.06%	ITAWAMBA	16	1.69%
JEFF DAVIS         4         0.42%           JEFFERSON         1         0.11%           + JONES         29         3.06%           KEMPER         1         0.11%           LAFAYETTE         5         0.53%           LAMAR         17         1.79%           + LAUDERDALE         29         3.06%	+ JACKSON	80	8.44%
JEFFERSON   1   0.11%     + JONES   29   3.06%     KEMPER   1   0.11%     LAFAYETTE   5   0.53%     LAMAR   17   1.79%     + LAUDERDALE   29   3.06%	JASPER	4	0.42%
+ JONES 29 3.06%  KEMPER 1 0.11%  LAFAYETTE 5 0.53%  LAMAR 17 1.79%  + LAUDERDALE 29 3.06%	JEFF DAVIS	4	0.42%
KEMPER         1         0.11%           LAFAYETTE         5         0.53%           LAMAR         17         1.79%           + LAUDERDALE         29         3.06%	JEFFERSON	1	0.11%
LAFAYETTE         5         0.53%           LAMAR         17         1.79%           + LAUDERDALE         29         3.06%	+ JONES	29	3.06%
LAMAR         17         1.79%           + LAUDERDALE         29         3.06%	KEMPER	1	0.11%
<b>+ LAUDERDALE</b> 29 3.06%	LAFAYETTE	5	0.53%
	LAMAR	17	1.79%
<b>LAWRENCE</b> 4 0.42%	+ LAUDERDALE	29	3.06%
	LAWRENCE	4	0.42%
<b>LEAKE</b> 7 0.74%	LEAKE	7	0.74%
<b>+ LEE</b> 27 2.85%	+ LEE	27	2.85%
<b>LEFLORE</b> 2 0.21%	LEFLORE	2	0.21%
<b>LINCOLN</b> 11 1.16%	LINCOLN	11	1.16%
<b>LOWNDES</b> 23 2.43%	LOWNDES	23	2.43%

(+ indicates the top 10 counties with highest admissions)

County	Offenders	Percent
+ MADISON	27	2.85%
MARION	21	2.22%
MARSHALL	9	0.95%
MONROE	14	1.48%
MONTGOMERY	4	0.42%
NESHOBA	9	0.95%
NEWTON	8	0.84%
NOXUBEE	4	0.42%
OKTIBBEHA	4	0.42%
PANOLA	8	0.84%
PEARL RIVER	17	1.79%
PERRY	8	0.84%
PIKE	15	1.58%
PONTOTOC	6	0.63%
PRENTISS	17	1.79%
+ RANKIN	55	5.80%
SCOTT	8	0.84%
SIMPSON	9	0.95%
SMITH	6	0.63%
STONE	9	0.95%
SUNFLOWER	5	0.53%
TALLAHATCHIE	2	0.21%
TATE	7	0.74%
TIPPAH	4	0.42%
TISHOMINGO	12	1.27%
TUNICA	4	0.42%
UNION	5	0.53%
WALTHALL	9	0.95%
WARREN	21	2.22%
WASHINGTON	14	1.48%
WAYNE	4	0.42%
WEBSTER	3	0.32%
WILKINSON	2	0.21%
WINSTON	3	0.32%
YALOBUSHA	10	1.05%
YAZOO	7	0.74%
NOT AVAILABLE	2	0.21%
TOTAL	948	100.00%

### ADMISSIONS YOUTHFUL OFFENDERS

#### **General Characteristics**

### Gender

	Male	Female	Total
Γ	45	1	46

#### Race

Race	Male	Female	Total	Percent
White	3	1	4	8.70%
Black	40	0	40	86.96%
Hispanic	2	0	2	4.35%
Other	0	0	0	0.00%
Total	45	1	46	100.00%

### Age

Age	Male	Female	Total	Percent
14	1	0	1	2.17%
15	7	0	7	15.22%
16	14	0	14	30.43%
17	23	1	24	52.17%
Total	45	1	46	100.00%

### **Primary Offenses**

Offense	Male	Female	Total	Percent
NON-VIOLENT	6	1	7	15.22%
SEX	3	0	3	6.52%
VIOLENT	36	0	36	78.26%
Total	45	1	46	100%

**Statistics: Admissions** 

# ADMISSIONS YOUTHFUL OFFENDERS

### Male

Offense	Black	White	Hispanic	Other	Total
NON-VIOLENT	6	0	0	0	6
SEX	1	1	1	0	3
VIOLENT	33	2	1	0	36
Total	40	3	2	0	45

#### **Female**

Offense	Black	White	Hispanic	Other	Total
NON-VIOLENT	1	0	0	0	1
SEX	0	0	0	0	0
VIOLENT	0	0	0	0	0
Total	1	0	0	0	1

### YOUTHFUL OFFENDERS COUNTY OF CONVICTION

COUNTY	Offenders	Percent
ADAMS	0	0.00%
ALCORN	1	2.17%
AMITE	0	0.00%
ATTALA	0	0.00%
BENTON	0	0.00%
BOLIVAR	1	2.17%
CALHOUN	0	0.00%
CARROLL	0	0.00%
CHICKASAW	0	0.00%
CHOCTAW	0	0.00%
CLAIBORNE	0	0.00%
CLARKE	0	0.00%
CLAY	0	0.00%
СОАНОМА	0	0.00%
COPIAH	0	0.00%
COVINGTON	0	0.00%
+ DESOTO	4	8.70%
+ FORREST	4	8.70%
FRANKLIN	1	2.17%
GEORGE	0	0.00%
GREENE	0	0.00%
GRENADA	1	2.17%
+ HANCOCK	0	0.00%
+ HARRISON	3	6.52%
+ HINDS	2	4.35%
HOLMES	0	0.00%
HUMPHREYS	0	0.00%
ISSAQUENA	0	0.00%
ITAWAMBA	0	0.00%
+ JACKSON	1	2.17%
JASPER	0	0.00%
JEFF DAVIS	0	0.00%
JEFFERSON	0	0.00%
JONES	0	0.00%
KEMPER	0	0.00%
LAFAYETTE	0	0.00%
LAMAR	1	2.17%
LAUDERDALE	0	0.00%
LAWRENCE	0	0.00%
LEAKE	0	0.00%
LEE	0	0.00%
LEFLORE	0	0.00%
+ LINCOLN	0	0.00%

COUNTY	Offenders	Percent
LOWNDES	0	0.00%
MADISON	12	26.09%
MARION	0	0.00%
MARSHALL	0	0.00%
MONROE	0	0.00%
MONTGOMERY	0	0.00%
NESHOBA	0	0.00%
NEWTON	0	0.00%
NOXUBEE	0	0.00%
ОКТІВВЕНА	1	2.17%
OUT-OF-STATE	0	0.00%
PANOLA	0	0.00%
PEARL RIVER	1	2.17%
PERRY	0	0.00%
PIKE	0	0.00%
+ PONTOTOC	1	2.17%
PRENTISS	0	0.00%
QUITMAN	0	0.00%
RANKIN	0	0.00%
SCOTT	1	2.17%
SHARKEY	0	0.00%
SIMPSON	0	0.00%
SMITH	0	0.00%
STONE	0	0.00%
SUNFLOWER	0	0.00%
+ TALLAHATCHIE	2	4.35%
TATE	4	8.70%
TIPPAH	0	0.00%
TISHOMINGO	0	0.00%
TUNICA	0	0.00%
UNION	0	0.00%
WALTHALL	0	0.00%
+ WARREN	2	4.35%
WASHINGTON	0	0.00%
WAYNE	0	0.00%
WEBSTER	0	0.00%
WILKINSON	0	0.00%
WINSTON	0	0.00%
YALOBUSHA	1	2.17%
YAZOO	0	0.00%
NOT AVAILABLE	2	4.35%
(+ indicates the top 10	46	100.00%

(+ indicates the top 10 counties with highest admissions)

# Releases



### RELEASES GENERAL CHARACTERISTICS

### Gender

MALE	FEMALE	TOTAL
5,056	767	5,823

### Race

RACE	MALE	FEMALE	TOTAL	PERCENT
White	2,266	586	2,852	48.98%
Black	2,718	172	2,890	49.63%
Hispanic	41	4	45	0.77%
Other	25	5	30	0.52%
Unknown	6	0	6	0.10%
TOTAL	5,056	767	5,823	100.00%

### Age

AGE	MALE	FEMALE	TOTAL	PERCENT
16	3	0	3	0.05%
17	2	0	2	0.03%
18-19	25	1	26	0.45%
20-29	1055	128	1183	20.32%
30-39	1783	308	2091	35.91%
40-49	1262	227	1489	25.57%
50-59	635	81	716	12.30%
60-69	242	20	262	4.50%
70-79	43	2	45	0.77%
80 - 89	6	0	6	0.10%
TOTAL	5,056	767	5,823	100.00%

### RELEASES Primary Offense

Offense	Male	Female	Total	Percent
DRUG	1,755	350	2,105	36.15%
NON-VIOLENT	1,747	304	2,051	35.22%
SEX	292	6	298	5.12%
VIOLENT	1,262	107	1,369	23.51%
Total	5,056	767	5,823	100.00%

### Age at Sentence

Offense	Average Age at Time of Sentence
DRUG	37
NON-VIOLENT	36
SEX	37
VIOLENT	30

### RELEASES EXIT TYPE

EXIT TYPE	TOTAL	PERCENT
ERS	437	7.50%
EXPIRATION OF SENTENCE	592	10.17%
DEATHS	91	1.56%
HOUSE ARREST	48	0.82%
PAROLE	2833	48.65%
PROBATION	1765	30.31%
CONDITIONAL RELEASE	0	0.00%
MEDICAL RELEASE	3	0.05%
OTHER	54	0.93%
TOTAL	5823	100.00%

### RELEASES LENGTH OF SENTENCE

### Male

Sentence Length	Black	White	Hispanic	Other	Unknown	Total
Less than 1 year	79	91	2	1	1	174
1 - 2 years	417	368	5	6	2	798
3-5 years	841	847	17	11	2	1718
6-10 years	691	577	9	1		1278
11 - 20 years	487	287	7	6	1	788
21-30 years	110	67	1			178
Greater than 30 years	47	14	0	0		61
Life	46	14	0	0	0	60
Death	0	1	0	0	0	1
Total	2718	2266	41	25	6	5056

### Female

Sentence Length	Black	White	Hispanic	Other	Unknown	Total
Less than 1 year	16	54	0	2	0	72
1 - 2 years	41	101	0	0	0	142
3-5 years	70	262	2	2	0	336
6-10 years	25	118	1	1	0	145
11 - 20 years	15	45	0	0	0	60
21-30 years	4	3	1	0	0	8
Greater than 30 years	0	1	0	0	0	1
Life	1	2	0	0	0	3
Death	0	0	0	0	0	0
Total	172	586	4	5	0	767

### RELEASES COUNTY OF CONVICTIONS

County	Offenders	Percent
ADAMS	49	0.84%
ALCORN	68	1.17%
AMITE	14	0.24%
ATTALA	34	0.58%
BENTON	10	0.17%
BOLIVAR	29	0.50%
CALHOUN	39	0.67%
CARROLL	16	0.27%
CHICKASAW	53	0.91%
CHOCTAW	16	0.27%
CLAIBORNE	9	0.15%
CLARKE	24	0.41%
CLAY	50	0.86%
СОАНОМА	25	0.43%
COPIAH	33	0.57%
COVINGTON	36	0.62%
+ DESOTO	331	5.68%
+ FORREST	148	2.54%
FRANKLIN	8	0.14%
GEORGE	60	1.03%
GREENE	37	0.64%
GRENADA	42	0.72%
HANCOCK	114	1.96%
+ HARRISON	675	11.59%
+ HINDS	195	3.35%
HOLMES	18	0.31%
HUMPHREYS	8	0.14%
ISSAQUENA	1	0.02%
ITAWAMBA	64	1.10%
+ JACKSON	349	5.99%
JASPER	25	0.43%
JEFF DAVIS	14	0.24%
JEFFERSON	2	0.03%
+ JONES	165	2.83%
KEMPER	8	0.14%
LAFAYETTE	83	1.43%
LAMAR	80	1.37%
LAUDERDALE	146	2.51%
LAWRENCE	22	0.38%
LEAKE	43	0.74%
+ LEE	205	3.52%
LEFLORE	35	0.60%
LINCOLN	84	1.44%

County	Offenders	Percent	
+ LOWNDES	158	2.71%	
+ MADISON	200	3.43%	
MARION	107	1.84%	
MARSHALL	43	0.74%	
MONROE	69	1.18%	
MONTGOMERY	13	0.22%	
NESHOBA	62	1.06%	
NEWTON	33	0.57%	
NOXUBEE	10	0.17%	
OKTIBBEHA	72	1.24%	
OUT-OF-STATE	1	0.02%	
PANOLA	85	1.46%	
PEARL RIVER	92	1.58%	
PERRY	25	0.43%	
PIKE	91	1.56%	
PONTOTOC	86	1.48%	
PRENTISS	84	1.44%	
QUITMAN	10	0.17%	
+ RANKIN	345	5.92%	
SCOTT	62	1.06%	
SHARKEY	4	0.07%	
SIMPSON	59	1.01%	
SMITH	15	0.26%	
STONE	47	0.81%	
SUNFLOWER	15	0.26%	
TALLAHATCHIE	22	0.38%	
TATE	51	0.88%	
TIPPAH	33	0.57%	
TISHOMINGO	37	0.64%	
TUNICA	13	0.22%	
UNION	69	1.18%	
UNAVAILABLE	18	0.31%	
WALTHALL	28	0.48%	
WARREN	100	1.72%	
WASHINGTON	64	1.10%	
WAYNE	28	0.48%	
WEBSTER	13	0.22%	
WILKINSON	3	0.05%	
WINSTON	20	0.34%	
YALOBUSHA	28	0.48%	
YAZOO	41	0.70%	
Total	5823	100.00%	

(+ indicates the top counties with highest convictions)

### RELEASES DRUG OFFENDERS

### Gender

Male	Female	Total
1755	350	2105

### Race

Race	Male	Female	Total	Percent
White	880	298	1178	55.96%
Black	858	48	906	43.04%
Hispanic	12	2	14	0.67%
Other	5	2	7	0.33%
Total	1755	350	2105	100.00%

### Age

Age	Male	Female	Total	Percent
18-19	1	0	1	0.05%
20-29	246	38	284	13.49%
30-39	673	151	824	39.14%
40-49	525	119	644	30.59%
50-59	240	34	274	13.02%
60-69	62	7	69	3.28%
70-79	8	1	9	0.43%
unknown	0	0	0	0.00%
Total	1755	350	2105	100.00%

### RELEASES DRUG PRIMARY OFFENSES

Offense	Male	Female	Total	Percent
Drug Intent	323	52	375	17.81%
Possession of Drugs	1001	240	1241	58.95%
Sale of Drugs	421	56	477	22.66%
Violent	10	2	12	0.57%
Total	1755	350	2105	100.00%

### Male

Offense	Black	White	Hispanic	Other	Total
Drug Intent	165	147	9	2	323
Possession of Drugs	422	573	3	3	1001
Sale of Drugs	265	156	0	0	421
Violent	6	4	0	0	10
Total	858	880	12	5	1755

### Female

Offense	Black	White	Hispanic	Other	Total
Drug Intent	8	43	1	0	52
Possession of Drugs	30	208	0	2	240
Sale of Drugs	9	46	1	0	56
Violent	1	1	0	0	2
Total	48	298	2	2	350

# RELEASES DRUG OFFENDERS COUNTY OF CONVICTION

County	Offenders	Percent
ADAMS	18	0.86%
ALCORN	18	0.86%
AMITE	2	0.10%
ATTALA	7	0.33%
BOLIVAR	3	0.14%
CALHOUN	10	0.48%
CARROLL	3	0.14%
CHICKASAW	22	1.05%
CHOCTAW	4	0.19%
CLARKE	9	0.43%
CLAY	22	1.05%
СОАНОМА	3	0.14%
COPIAH	11	0.52%
COVINGTON	10	0.48%
+ DESOTO	94	4.47%
+ FORREST	52	2.47%
FRANKLIN	2	0.10%
GEORGE	31	1.47%
GREENE	14	0.67%
GRENADA	8	0.38%
+ HANCOCK	52	2.47%
+ HARRISON	289	13.73%
HINDS	25	1.19%
HOLMES	2	0.10%
ITAWAMBA	35	1.66%
+ JACKSON	141	6.70%
JASPER	8	0.38%
JEFF DAVIS	5	0.24%
JONES	46	2.19%
KEMPER	2	0.10%
LAFAYETTE	25	1.19%
LAMAR	27	1.28%
LAUDERDALE	52	2.47%
LAWRENCE	9	0.43%
LEAKE	14	0.67%
+ LEE	91	4.32%
LEFLORE	7	0.33%
LINCOLN	36	1.71%

County	Offenders	Percent
+ LOWNDES	59	2.80%
+ MADISON	79	3.75%
+ MARION	53	2.52%
MARSHALL	10	0.48%
MONROE	28	1.33%
MONTGOMERY	2	0.10%
NESHOBA	26	1.24%
NEWTON	17	0.81%
NOXUBEE	1	0.05%
OKTIBBEHA	19	0.90%
PANOLA	35	1.66%
PEARL RIVER	39	1.85%
PERRY	10	0.48%
PIKE	34	1.62%
PONTOTOC	38	1.81%
PRENTISS	39	1.85%
QUITMAN	1	0.05%
+ RANKIN	158	7.51%
SCOTT	21	1.00%
SIMPSON	28	1.33%
SMITH	9	0.43%
STONE	19	0.90%
SUNFLOWER	1	0.05%
TALLAHATCHIE	2	0.10%
TATE	17	0.81%
TIPPAH	9	0.43%
TISHOMINGO	15	0.71%
UNION	35	1.66%
WALTHALL	11	0.52%
WARREN	31	1.47%
WASHINGTON	10	0.48%
WAYNE	11	0.52%
WEBSTER	7	0.33%
WINSTON	5	0.24%
YALOBUSHA	5	0.24%
YAZOO	3	0.14%
NOT AVAILABLE	9	0.43%
TOTAL	2105	100.00%

(+ indicates the top 10 counties with highest convictions)

### RELEASES SEX OFFENDERS

#### **General Characteristics**

### Gender

Male	Female	Total
292	6	298

### Race

Race	Male	Female	Total	Percent
White	158	5	163	54.70%
Black	123	1	124	41.61%
Hispanic	8	0	8	2.68%
Other	3	0	3	1.01%
Total	292	6	298	100.00%

### Age at Release

Age	Male	Female	Total	Percent
20-29	48	1	49	16.44%
30-39	70	1	71	23.83%
40-49	60	3	63	21.14%
50-59	54	1	55	18.46%
60-69	39	0	39	13.09%
70-79	15	0	15	5.03%
80+	6	0	6	2.01%
Total	292	6	298	100.00%

### **2023 ▶ MDOC Annual Report**

### Offense

OFFENSE	Male	Female	Total	Percent
CHILD MOLESTATION	4	0	4	1.34%
CHILD PORNOGRAPHY	5	0	5	1.68%
EXPLOITATION/CHILD	29	0	29	9.73%
FONDLING	25	0	25	8.39%
FONDLING A CHILD	3	0	3	1.01%
GRATIFICATION/LUST	15	0	15	5.03%
RAPE	21	0	21	7.05%
SEXUAL BATTERY	105	3	108	36.24%
STATUTORY RAPE	43	3	46	15.44%
UNLAWFUL TOUCHING/CHILD	32	0	32	10.74%
VIDEO VOYEURISM-PHOTOGRAPHING OR FILMING	2	0	2	0.67%
ENTICE CHILD FOR INDECENT PURPOSES	2	0	2	0.67%
INCEST	1	0	1	0.34%
HUMAN TRAFFICKING	1	0	1	0.34%
VOYEURISM	1	0	1	0.34%
FORCIBLE SEXUAL INTERCOURSE	2	0	2	0.67%
SEXUAL ABUSE - VULNERABLE ADULT	1	0	1	0.34%
TOTAL	292	6	298	100.00%

### **Length of Sentence**

OFFENSE	Average Sentence Length in Years
CHILD MOLESTATION	7.8
CHILD PORNOGRAPHY	8.0
EXPLOITATION/CHILD	7.2
FONDLING	6.8
FONDLING A CHILD	6.7
GRATIFICATION/LUST	6.7
RAPE	32.1
SEXUAL BATTERY	11.3
STATUTORY RAPE	9.8
UNLAWFUL TOUCHING/CHILD	6.4
VIDEO VOYEURISM-PHOTOGRAPHING OR FILMING	5.5
ENTICE CHILD FOR INDECENT PURPOSES	3.5
INCEST	8.0
HUMAN TRAFFICKING	7.0
VOYEURISM	3.0
FORCIBLE SEXUAL INTERCOURSE	6.5
SEXUAL ABUSE - VULNERABLE ADULT	1.0

# RELEASES SEX OFFENDERS Age at Sentence

OFFENSE	Average Age at Time of Sentence
CHILD MOLESTATION	48
CHILD PORNOGRAPHY	51
EXPLOITATION/CHILD	37
FONDLING	47
FONDLING A CHILD	52
GRATIFICATION/LUST	36
RAPE	29
SEXUAL BATTERY	35
STATUTORY RAPE	31
UNLAWFUL TOUCHING/CHILD	40
VIDEO VOYEURISM-PHOTOGRAPHING OR FILMING	31
ENTICE CHILD FOR INDECENT PURPOSES	39
INCEST	38
HUMAN TRAFFICKING	51
VOYEURISM	35
FORCIBLE SEXUAL INTERCOURSE	28
SEXUAL ABUSE - VULNERABLE ADULT	71

### 2023 ► MDOC Annual Report

### Primary Offenses Male

OFFENSE	Black	White	Hispanic	Other	Total
CHILD MOLESTATION	0	4	0	0	4
CHILD PORNOGRAPHY	0	4	1	0	5
EXPLOITATION/CHILD	7	22	0	0	29
FONDLING	6	18	1	0	25
FONDLING A CHILD	0	3	0	0	3
GRATIFICATION/LUST	7	8	0	0	15
RAPE	14	7	0	0	21
SEXUAL BATTERY	47	53	5	0	105
STATUTORY RAPE	26	15	1	1	43
UNLAWFUL TOUCHING/CHILD	11	20	0	1	32
VIDEO VOYEURISM-PHOTOGRAPHING OR FILMING	0	1	0	1	2
ENTICE CHILD FOR INDECENT PURPOSES	1	1	0	0	2
INCEST	1	0	0	0	1
HUMAN TRAFFICKING	0	1	0	0	1
VOYEURISM	1	0	0	0	1
FORCIBLE SEXUAL INTERCOURSE	1	1	0	0	2
SEXUAL ABUSE - VULNERABLE ADULT	1	0	0	0	1
TOTAL	123	158	8	3	292

Female

OFFENSE	Black	White	Hispanic	Other	Total
CHILD MOLESTATION	0	0	0	0	0
CHILD PORNOGRAPHY	0	0	0	0	0
EXPLOITATION/CHILD	0	0	0	0	0
FONDLING	0	0	0	0	0
FONDLING A CHILD	0	0	0	0	0
GRATIFICATION/LUST	0	0	0	0	0
RAPE	0	0	0	0	0
SEXUAL BATTERY	1	2	0	0	0
STATUTORY RAPE	0	3	0	0	0
UNLAWFUL TOUCHING/CHILD	0	0	0	0	0
VIDEO VOYEURISM-PHOTOGRAPHING OR FILMING	0	0	0	0	0
ENTICE CHILD FOR INDECENT PURPOSES	0	0	0	0	0
INCEST	0	0	0	0	0
HUMAN TRAFFICKING	0	0	0	0	0
VOYEURISM	0	0	0	0	0
FORCIBLE SEXUAL INTERCOURSE	0	0	0	0	0
SEXUAL ABUSE - VULNERABLE ADULT	0	0	0	0	0
TOTAL	1	5	0	0	6

# RELEASES SEX OFFENDERS COUNTY OF CONVICTIONS

County	Offenders	Percent
ADAMS	4	1.34%
ALCORN	1	0.34%
AMITE	3	1.01%
BENTON	1	0.34%
BOLIVAR	2	0.67%
CALHOUN	2	0.67%
CHICKASAW	6	2.01%
CLAY	2	0.67%
СОАНОМА	1	0.34%
COPIAH	2	0.67%
+ DESOTO	24	8.05%
+ FORREST	8	2.68%
GREENE	1	0.34%
GRENADA	4	1.34%
HANCOCK	1	0.34%
+ HARRISON	29	9.73%
+ HINDS	17	5.70%
HOLMES	1	0.34%
HUMPHREYS	1	0.34%
ITAWAMBA	2	0.67%
+ JACKSON	9	3.02%
JASPER	2	0.67%
JONES	5	1.68%
KEMPER	1	0.34%
LAFAYETTE	2	0.67%
+ LAMAR	9	3.02%
+ LAUDERDALE	9	3.02%
LAWRENCE	1	0.34%
LEAKE	3	1.01%
+ LEE	13	4.36%
LINCOLN	4	1.34%
+ LOWNDES	11	3.69%

County	Offenders	Percent
MADISON	5	1.68%
MARION	2	0.67%
MARSHALL	4	1.34%
MONROE	6	2.01%
MONTGOMERY	1	0.34%
NESHOBA	3	1.01%
OKTIBBEHA	2	0.67%
PANOLA	2	0.67%
PEARL RIVER	5	1.68%
PERRY	2	0.67%
PIKE	6	2.01%
PONTOTOC	8	2.68%
PRENTISS	4	1.34%
+ RANKIN	19	6.38%
SCOTT	3	1.01%
SIMPSON	3	1.01%
STONE	2	0.67%
SUNFLOWER	2	0.67%
TATE	2	0.67%
TIPPAH	5	1.68%
TISHOMINGO	3	1.01%
TUNICA	1	0.34%
UNION	5	1.68%
WARREN	5	1.68%
WASHINGTON	7	2.35%
WAYNE	2	0.67%
WEBSTER	1	0.34%
WINSTON	1	0.34%
YALOBUSHA	4	1.34%
YAZOO	2	0.67%
TOTAL	298	100.00%

(+ indicates the top 10 counties with highest convictions)

### RELEASES OFFENDERS AGE 50 AND OVER

#### **General Characteristics**

#### Gender

Male	Female	Total
926	103	1,029

#### Race

Race	Male	Female	Total	Percent
BLACK	463	21	484	47.04%
WHITE	455	82	537	52.19%
SPANISH OR HISPANIC	5	0	5	0.49%
OTHER	3	0	3	0.29%
Total	926	103	1029	100.00%

### Age

Age	Male	Female	Total	Percent
50-59	635	81	716	69.58%
60-69	242	20	262	25.46%
70-79	43	2	45	4.37%
Over 80	6	0	6	0.58%
Total	926	103	1,029	100.00%

RELEASES
Primary Offenses

Offense	Male	Female	Total	Percent
DRUG	310	42	352	34.21%
NON-VIOLENT	317	43	360	34.99%
SEX	114	1	115	11.18%
VIOLENT	185	17	202	19.63%
Total	926	103	1,029	100.00%

### **Length of Sentence**

Offense	Average Sentence Length in Years
DRUG	9
NON-VIOLENT	6
SEX	16
VIOLENT	21

### Age at Sentence

Offense	Average Age at Time of Sentence
DRUG	52
NON-VIOLENT	54
SEX	50
VIOLENT	46

# RELEASES OFFENDERS AGE 50 AND OVER

#### Male

Offense	Black	White	Hispanic	Other	Total
DRUG	145	163	2	0	310
NON-VIOLENT	159	155	0	3	317
SEX	37	74	3	0	114
VIOLENT	122	63	0	0	185
Total	463	455	5	3	926

#### **Female**

Offense	Black	White	Hispanic	Other	Total
DRUG	4	38	0	0	42
NON-VIOLENT	11	32	0	0	43
SEX	0	1	0	0	1
VIOLENT	6	11	0	0	17
Total	21	82	0	0	103

## RELEASES OFFENDERS AGE 50 AND OVER COUNTY OF CONVICTION

County	Offenders	Percent
ADAMS	9	0.87%
ALCORN	12	1.17%
AMITE	6	0.58%
ATTALA	5	0.49%
BENTON	1	0.10%
BOLIVAR	9	0.87%
CALHOUN	8	0.78%
CARROLL	3	0.29%
CHICKASAW	10	0.97%
CHOCTAW	4	0.39%
CLAIBORNE	1	0.10%
CLARKE	4	0.39%
CLAY	11	1.07%
СОАНОМА	6	0.58%
СОРІАН	2	0.19%
COVINGTON	5	0.49%
+ DESOTO	57	5.54%
FORREST	25	2.43%
GEORGE	8	0.78%
GREENE	4	0.39%
GRENADA	12	1.17%
HANCOCK	15	1.46%
+ HARRISON	114	11.08%
+ HINDS	30	2.92%
HOLMES	7	0.68%
HUMPHREYS	1	0.10%
ITAWAMBA	9	0.87%
+ JACKSON	54	5.25%
JASPER	5	0.49%
JEFF DAVIS	3	0.29%
JEFFERSON	1	0.10%
+ JONES	25	2.43%
KEMPER	3	0.29%
LAFAYETTE	9	0.87%
LAMAR	13	1.26%
+ LAUDERDALE	32	3.11%
LAWRENCE	6	0.58%
LEAKE	6	0.58%
+ LEE	31	3.01%
LEFLORE	3	0.29%

County	Offenders	Percent
LINCOLN	13	1.26%
+ LOWNDES	32	3.11%
+ MADISON	31	3.01%
MARION	21	2.04%
MARSHALL	6	0.58%
MONROE	13	1.26%
MONTGOMERY	1	0.10%
NESHOBA	11	1.07%
NEWTON	11	1.07%
NOXUBEE	1	0.10%
OKTIBBEHA	7	0.68%
PANOLA	14	1.36%
PEARL RIVER	17	1.65%
PERRY	9	0.87%
PIKE	15	1.46%
PONTOTOC	15	1.46%
PRENTISS	17	1.65%
QUITMAN	1	0.10%
+ RANKIN	75	7.29%
SCOTT	15	1.46%
SHARKEY	1	0.10%
SIMPSON	10	0.97%
SMITH	7	0.68%
STONE	8	0.78%
SUNFLOWER	4	0.39%
TALLAHATCHIE	6	0.58%
TATE	5	0.49%
TIPPAH	5	0.49%
TISHOMINGO	7	0.68%
TUNICA	2	0.19%
UNION	15	1.46%
WALTHALL	6	0.58%
WARREN	16	1.55%
WASHINGTON	18	1.75%
WAYNE	5	0.49%
WEBSTER	1	0.10%
WINSTON	3	0.29%
YALOBUSHA	5	0.49%
YAZOO	6	0.58%
NOT AVAILABLE	5	0.49%
TOTAL	1029	100.00%

(+ Indicates the top 10 counties with highest convictions)

### RELEASES YOUTHFUL OFFENDERS

#### **General Characteristics**

#### Gender

Male	Female	Total
5	0	5

#### Race

Race	Male	Female	Total	Percent
White	1	0	1	20.00%
Black	4	0	4	80.00%
Hispanic	0	0	0	0.00%
Other	0	0	0	0.00%
Total	5	0	5	100.00%

### Age

Age	Male	Female	Total	Percent
16	3	0	3	60.00%
17	2	0	2	40.00%
Total	5	0	5	100.00%

### **Primary Offense**

Offense	Male	Female	Total	Percent
NON-VIOLENT	0	0	0	0.00%
VIOLENT	5	0	5	100.00%
Total	0	0	5	100.00%

### RELEASES YOUTHFUL OFFENDERS

### Male

Offense	Black	White	Hispanic	Other	Total
NON-VIOLENT	0	0	0	0	0
SEX	0	0	0	0	0
VIOLENT	4	1	0	0	5
Total	4	1	0	0	5

### **Length of Sentence**

Offense	Average Sentence Length in Years
VIOLENT	1.8

### **Average Age at Time of Offense**

Offense	Average Age at Time of Offense
VIOLENT	15

### **County of Conviction**

County	Offenders	Percent
HINDS	1	20.0%
TALLAHATCHIE	2	40.0%
FRANKLIN	1	20.0%
NOT AVAILABLE	1	20.0%
TOTAL	5	100.0%



FY 2023 Annual Report
Mississippi Department of Corrections
301 North Lamar St., Jackson, MS 39201